

#### Framework for End-to-end Simulators

# **OPENSF**

# SYSTEM REQUIREMENTS DOCUMENT

Code	:	OPENSF-DMS-SRD-001
Issue	:	3. <u>2</u>
Date	:	<u>15/01</u> /201 <u>4</u>

	Name	Function	Signature	
Prepared by	Rui Mestre (DME)	Project Engineer	Phus Mestre	
Reviewed by	Ricardo Moyano (DMS)	Review team	HFF.	
Approved by	Ricardo Moyano (DMS)	Project Manager	P4F	
Signatures and approvals on original				



This page intentionally left blank



## **Document Information**

Contract Data			
Contract Number:	22852/09/NL/FF		
Contract Issuer:	ESA/ESTEC		

Internal Distribution				
Name	Unit	Copies		
Ricardo Moyano	DMS	1		
Enrique del Pozo	DMS	1		
Jose A. González	DMS	1		
Rui Mestre	DME	1		
Internal Confidentiality Level (DMS-COV-POL05)				
Unclassified  Restricted	☑ Confidential			

External Distribution			
Name	Organisation	Copies	
Raffaella Franco	ESTEC	1	
Lavinia Fabrizi	ESTEC	1	
Paolo Bensi	ESTEC	1	

Archiving		
Word Processor:	MS Word 2000	
File Name:	OPENSF-DMS-SRD-001-32_draft.doc	



# **Document Status Log**

Issue	Change description	Date	Approved
1.0	First version of the document	23/09/2009	
1.1	Updated including requirements for the openSF Web site access and RID resolution discussed at AR1	15/03/2010	
1.2	New document version including the openSF version 2 capabilities	30/06/2010	
1.3	New version answering the comments generated by ESA on the PDR documentation package.	15/09/2010	
1.4	Updates after AR meeting for openSF v2.0	12/11/2010	
	Removed table tracing SoW requirements with the openSF version.		
	System requirements now refer to openSF version instead of this document issue.		
	Added requirements traceability to openSF Maintenance Proposal [MR01].		
	Corrected references of new requirements.		
2.0	New version including extended capabilities for openSF 2.2:	10/12/2011	
	Parameter Perturbation plug-in (from SEPSO)		
	Parameter Editor integration		
	Tool management extension		
	Check output generation		
	MATLAB errors inclusion		
	Import/Export capability		
	Extended log capabilities		
	Keyboard shortcuts		
	GUI Isolation		
3.0	New version including the specification of openSF V3 capabilities:	18/04/2013	
	Parallelisation		
	Removal of logs from database		
	Simplification of the model management chain		
	Possibility to switch or select a model version before launching a session		



	Possibility to remove intermediate data during the simulation executions		
	Support for introducing statistical behaviour at model level		
	Bypass/switch-off models		
	Copy elements		
	Rerun a session from a certain point		
	Export capability		
	□ Convert SQL syntax into XML for element definition		
3.1	New version answering the comments generated by ESA on the openSF V3 PDR documentation package:	05/06/2013	
	Requirements have been reviewed to check their applicability to openSF V3.		
	□ Linux is the only OS applicable to openSF (references to Windows and MAC OS have been removed)		
	Session Logs are placed in the session's output directory.		
<u>3.2</u>	<ul> <li>New version answering the comments generated by ESA on the openSF V3 AR documentation package:</li> <li>Implementation of RID OSF-AR3-10: Clarification on simplification of session directory name (section 3.5.6.3.1).</li> </ul>	<u>15/01/2014</u>	



### Table of Contents

1. INTRODUCTION	10
1.1. Purpose	10
1.2. Scope	10
1.3. Document Structure	10
1.4. Acronyms and Abbreviations	10
1.5. Definitions	13
2. RELATED DOCUMENTS	16
2.1. Applicable Documents	16
2.2. Reference Documents	16
2.3. Standards	17
3. GENERAL DESCRIPTION	18
3.1. Relationship to Former Projects	
3.2. Function and Purpose	18
3.3. Environmental Considerations	20
3.4. OpenSF version 2 added capabilities	20
3.4.1. Multiple repository/processing chain capability	21
3.4.2. Parameter Editor	21
3.4.2.1. Parameter Rules - Grammar Definition	22
3.4.2.2. Parameter Editor	23
3.4.3. Multi-language model support	25
3.5. OpenSF version 2.2 added capabilities	25
3.5.1. Parameter Perturbation	25
3.5.1.1. Perturbation Parameters – Human Machine Interface	26
3.5.1.2. Parameter Perturbation - Error Functions	27
3.5.1.2.1. Deterministic Functions	27
3.5.1.2.2. Sampling Functions	28
3.5.1.2.3. Non-deterministic Functions	28
3.5.1.2.4. Binary and Composite Operations	29
3.5.1.3. Multiple Run Handling	29
3.5.2. Parameter Editor and Perturbation integration	31
3.5.3. Tool Management	31
3.5.4. Check Output Generation	31
3.5.5. MATLAB errors inclusion	32
3.5.6. Extended log capabilities	32
3.5.6.1. Record the model execution time	32
3.5.6.2. Change date and time format in log messages	33
3.5.6.3. Change session results name	33



I

	<b>OPENSF</b>	
System	Requirements	Document

Code	:	OPENSF-DMS-SRD-001
Issue	:	<u>3.2</u>
Date	:	<u>15/01/2014</u>
Page	:	7 of 88

3.5.6.4. Detached log window	34
3.5.6.5. Show all terminal messages in execution log window	34
3.5.7. Keyboard shortcuts	34
3.5.8. OSFI	34
3.5.9. Backup and Import/export capabilities	35
3.5.9.1. Backup of the openSF entities	35
3.5.9.2. Import/export mechanism for sessions	35
3.5.10. GUI isolation	35
3.6. OpenSF version 3 added capabilities	36
3.6.1. Parallel processing	36
3.6.1.1. Parallel Processing Needs	36
3.6.1.2. openSF Multicore Adaptation	37
3.6.2. Removal of logs from the database	38
3.6.3. Simplification of the management of the model chains	38
3.6.4. Select model versions for a simulation execution	39
3.6.5. Removal of intermediate data	39
3.6.6. Integration of OSFEG	39
3.6.7. Bypass/switch-off models	39
3.6.8. Copy elements	40
3.6.9. Rerun a session from a previous point	40
3.6.10. Export capability	40
3.6.11. Convert SQL syntax into XML for element definition	40
4. SYSTEM REQUIREMENTS SPECIFICATION	41
4.1. Requirement Naming Conventions	41
4.2. Functional Requirements	42
4.2.1. General	
4.2.2. Model management	
4.2.2.1. Stage Management	46
4.2.3. Simulation management	47
4.2.4. Session Management	49
4.2.4.1. Model Parameters Management	51
4.2.5. Session execution	52
4.2.6. Session results visualisation	
4.2.7. Web site access	54
4.2.8. Multiple repository capability	55
4.2.9. Parameter editor	55
4.2.10. Parameter perturbation	56
4.2.11. Tool extension management	58
4.2.12. Output files check	58
4.2.13. Extended log capabilities	58
4.2.14. Shortcuts activation	59



4.2.15. Backup capability	59
4.2.16. Import/Export capability	60
4.2.17. Parallelization	61
4.2.18. Flexible Session Management	61
4.2.19. Model Export/Import capability	62
4.2.20. Copying openSF elements	
4.2.21. Defining openSF elements externally	63
4.2.22. Error Generation capabilities	63
4.3. Interface Requirements	64
4.4. Operational Requirements	64
4.5. Resources Requirements	65
4.6. Design and Implementation Constraints	66
4.7. Security and Privacy Requirements	67
4.8. Maintainability Requirements	67
4.9. Safety Requirements	67
4.10. Software Configuration and Delivery Requirements	68
4.11. Adaptation and Installation Requirements	68
4.12. Verification, Validation and Acceptance Requirements	68
5. TRACEABILITY MATRICES	69
5.1. Direct Traceability	
5.2. Inverse Traceability	
-	

## List of Tables

Table 1: Applicable documents	16
Table 2: Reference documents	16
Table 3: Standards	17

# List of Figures

gure 3-1: Integration of models and tools in openSF platform1	9
gure 3-2: Definition of a processing chain	1
gure 3-3: Definition of a simulation	1
gure 3-4: Parameter rule editor. Draft design	3
gure 3-5: Simple parameter viewer	3
gure 3-6: Parameter Editor	4
gure 3-7: openSF Parameter Perturbation interface	6
gure 3-8: Simulation with a model executing N times	0



Figure 3-9: Number of simulations equal to the number of defined shots	31
Figure 3-10: openSF Session Execution window	32
Figure 3-11 openSF Session Results View	33
Figure 3-12 openSF Executions Tab	34
Figure 3-13: Example of a simulation	37
Figure 3-14: Single thread execution	37
Figure 3-15: Multi-thread, parallel execution	38
Figure 3-16 Simple model chain	38
Figure 3-17: Model chain with different model versions	39
Figure 3-18: Removing intermediate data of a simulation	39
Figure 3-19: Run simulation from Model B	40



# **1. INTRODUCTION**

### 1.1. Purpose

This is the System Requirements Document (SRD) for the openSF project as derived from the requirements identified in the Statement of Work ([SOW]), and contains:

- □ A general description of the framework, specifying functions and relations with former projects.
- □ System requirements for the application
- □ Forward and inverse traceability matrices between user and system requirements.

### **1.2.** Scope

This document is aimed to describe and list the system requirements of openSF. OpenSF has been designed to cover the scientific necessity of a framework to run and analyse E2E simulation chains.

### **1.3. Document Structure**

This document is organised as follows:

- □ Section 1 contains this introduction.
- □ Section 2 contains the list of applicable and reference documents, as well as the applicable standards to the project.
- □ Section 3 provides a general description of openSF.
- □ Section 4 presents the openSF system requirements.
- Section 5 contains the traceability matrices between the system requirements and the requirements baseline.

## 1.4. Acronyms and Abbreviations

Acronym	Description
AD	Architectural Design Applicable Document
ADD	Architectural Design Document
API	Application Programming Interface
AR	Acceptance Review
ARM	Atmospheric Radiation Measurement programme
AT	Acceptance Test

The acronyms and abbreviations used in this document are listed below:



Code	:	OPENSF-DMS-SRD-001
Issue	:	<u>3.2</u>
Date	:	<u>15/01/2014</u>
Page	:	11 of 88

Acronym	Description	
BB	Broad-Band	
BBR	Broad-Band Radiometer	
CASE	Computer Aided Software Engineering	
CDR	Critical Design Review	
CFI	Customer Furnished Item	
СМ	Configuration Management Configuration Manager	
СМР	Configuration Management Plan	
COTS	Commercial Off-The-Shelf	
CPU	Central Processing Unit	
DBMS	Database Management System	
DD	Detailed Design	
DDR	Detailed Design Review	
DDVP	Design, Development and Validation Plan	
DMS	DEIMOS Space	
ECP	Engineering Change Proposal	
E-R	Entity Relationship	
FAT	Factory Acceptance Test	
GUI	Graphical User Interface	
HW	Hardware	
I/F	Interface	
I/O	Input/Output	
ICD	Interface Control Document	
IT	Integration Test	
ITT	Invitation To Tender	
IWC	Ice water content	
КОМ	Kick-Off Meeting	
LW	Long-Wave	
MMI	Man-Machine Interface	
MoM	Minutes of Meeting	
MPI	Message Passing Interface	
MPL	Message-Passing Language	
MR	Management Review	
MSC	Meteorological Service of Canada	



Code	:	OPENSF-DMS-SRD-001
Issue	:	<u>3.2</u>
Date	:	<u>15/01/2014</u>
Page	:	12 of 88

Acronym	Description
NCR	Non-Conformance Report
00	Object-Oriented
OOP	Object-Oriented programming
РА	Product Assurance
PAP	Product Assurance Plan
PDR	Preliminary Design Review
РМ	Progress Meeting Project Manager
PMP	Project Management Plan
QA	Quality Assurance
QAP	Quality Assurance Plan
QR	Qualification Review
RD	Reference Document
RDBMS	Relational Data Base Management System
RFD	Request for Deviation
RFQ	Request for Quotation
RFW	Request for Waiver
RID	Review Item Discrepancy
RT	Radiative Transfer
SCMP	Software Configuration Management Plan
SCR	Software Change Request
SDD	Software Design Definition (Document)
SDP	Software Development Plan
SICD	Software Interface Control Document
SIP	Software Integration Plan
SIRD	Software Interface Requirements Document
SMR	Software Modification Report
SOW	Statement Of Work
SPR	Software Problem Report
SR	Software Requirements
SRD	Software Requirements Document
SRN	Software Release Note
SRR	System Requirements Review
SS	System Specification



Code	:	OPENSF-DMS-SRD-001
Issue	:	<u>3.2</u>
Date	:	<u>15/01/2014</u>
Page	:	13 of 88

Acronym	Description
ST	System Test
STD	Software Transfer Document
STP	Software Test Plan
STR	Software Test Report
SUM	System User Manual
SVTR	Software Validation Test Report
SVTS	Software Validation Test Specification
SVVP	Software Verification & Validation Plan
SW	Software Short Wave
TBC	To Be Confirmed
TBD	To Be Defined / Decided
TN	Technical Note
ТР	Test Plan
TR	Test Report
TRR	Test Readiness Review
TS	Technical Specification
UML	Unified Modelling Language
UR	User Requirement
URD	User Requirements Document
UT	Unit Test
V&V	Verification & Validation
WBS	Work Breakdown Structure
WPD	Work Package Description

# 1.5. Definitions

The definitions of the specific terms used in this document are listed below.

Definition	Meaning
Batch mode	It is the capability of the simulator to perform consecutive runs without a continuous interaction with the user. Batch mode checks the agreement or not between the output of a given module and its use as input by the next one in the sequence of the simulation.
Breakpoint	A breakpoint is an intentional stopping or pausing place in a program, put in place for debugging purposes, in case of openSF for inspecting intermediate simulation products. In openSF the breakpoint addition is only allowed between models within the sequence of them in a simulation chain. It is not possible to add breakpoints in the middle of a



Definition	Meaning
	single model execution because it is atomic from framework side.
Configuration File	A XML file that contains parameters necessary to execute a model. A configuration file instance must comply with the corresponding XML schema defined at model creation time. A special case is the global configuration file that defines the configuration parameters that are common to all models.
Framework	Software infrastructures designed to support and control the simulation definition and execution. It includes the GUI, domain and database capabilities that enable to perform all the functionality of the simulator. Models are not considered part of the framework.
Model	Executable entity that can take part in a simulation. A model can be understood, broadly speaking, also as an "algorithm". Basically, it contains the recipe to produce products function of inputs. A model contains also several rules to define the input, output and associated formats. Furthermore, its behaviour is controlled by one configuration file. Overall, the architecture of a model consists of:
	A global configuration file with the global simulation parameters. This file is the same for all the models in the simulation chain.
	A local configuration file with its parameters
	An input file that characterizes its inputs
	An output file that characterizes its outputs
	In addition, it must belong to one stage of the simulation.
Parameter	A constant whose value characterizes a given particularity of a model or models. Parameters are user-configurable, they are fixed before launching a model and, for practical reasons, not all of them shall be accessible from the HMI. A model cannot modify its own parameters (that is a task for external modules).
Parameter Perturbation	Extended sensitivity analysis capability, where multiple runs can be executed for a model, each one corresponding to a different set of configuration parameters drawn statistically according to a probability distribution set up by the user at configuration.
Session	A session is defined as an execution of a simulation, an ordered set of simulations or an iterative execution of simulation/s with different parameter values. There are no restrictions on how to concatenate these simulations, they do not have to be compatible between them but, if necessary, the final output files of a simulation can be used by the following simulation.
Simulation	A simulation is understood as a list of models (or even a model alone) that is run sequentially and produces observable results.
Stage	Entity that defines a phase in a simulation process. The stage order definition specifies the logic of the simulation sequence so a model must have associated a stage and a simulation will run the models of a stages series.
Tool	A tool is an external executable file that performs a given action to a certain group of files. Used into the openSF platform and associated to a certain file extension these tools can be called to perform off-line operations to products involved in simulations.



Code	:	OPENSF-DMS-SRD-001
Issue	:	<u>3.2</u>
Date	:	<u>15/01/2014</u>
Page	:	15 of 88

Definition	Meaning
Version	New instance of an existing model where either the source (and binary) code has been updated or the configuration file schema has been changed.
	Instead of updating its version, a model is considered as <i>new</i> if either of its input and output schema is updated. The justification for this approach considers that it is only with I/O that a model is really embedded in the openSF architecture.



# 2. RELATED DOCUMENTS

# 2.1. Applicable Documents

The following table specifies the applicable documents that shall be complied with during project development.

Reference	Code	Title	Issue
[SOW]	EOP-SFP/2009-07-1404/MAr	Statement of Work for the OpenSF end-to-end Simulation Framework Maintenance.	1.1
[ECSS]	OPENSF-ECSS-E40C	OpenSF ECSS E40C Tailoring	September 14, 2009
[DDVP]	OPENSF-DMS-DDVP-001	OpenSF Design, Development and Validation Plan	1.0
[MR01]	OPENSF-MR01	Maintenance Request for openSF v2.0	April 19, 2010
[MR02]	PFL-PSO/FF/fk/11.568	OpenSF E2E Simulation Framework Maintenance Cost Reimbursement Part, Maintenance Request No. 2	August 19 2011
[CR1]	EOP-SFP/2012-12- 1686/PB/ag	Change Request for the openSF V3 activities description	-

#### Table 1: Applicable documents

# **2.2. Reference Documents**

The following table specifies the reference documents to take into account during project development.

#### Table 2: Reference documents

Reference	Code	Title	Issue
[UML]	ISBN 0-201-57168-4	The Unified Modelling Language User Guide, Grady Booch, James Rumbaugh, Ivar Jacobson.	-
[ECSIM RB]	TEC-SW/ECARE-ETE/RB	End-to-End Mission/System Performance Simulator for EarthCARE – Requirements Baseline	1.2
[ECSIM SOW]	ECARE-ETE/SOW	Statement of Work End-To-End Mission/System Performance Simulator for EarthCARE	1.0
[ECSIM DDVP]	ECSIM-DMS-DDVP-001	ECSIM Design, Development and Validation Plan	2.1
[ECSIM TN]	ECSIM-DMS-TN-001	Technical Note related to the proposed ECSIM Architecture	1B
[ECSIM ICD]	ECSIM-DMS-TEC-ICD01	ECSIM Interface Control Document	1.7
[ECSIM SW]	ESA contract 15346/01/ NL/MM	EarthCare Simulator: Users Guide and Final Report	December 13, 2004
[OSFI]	OPENSF-DMS-OSFI-DM-011	Developer's manual for OpenSF Integration Libraries	1.1
[OSFEG]	OPENSF-DMS-OSFEG-DM-	OpenSF – OSFEG Developer's Manual	1.0



Reference	Code	Title	Issue
	010		
[SEPSO_SUM]	SEPSO-DMS-TEC-SUM-01	Software User Manual	1.3
[ICD]	OPENSF-DMS-ICD-001	OpenSF – Interface Control Document	2.1

## 2.3. Standards

The following table specifies the standards that shall be complied with during project development.

#### Table 3: Standards

Reference	Code	Title	Issue
[Q00A]	ECSS-Q-00A	ECSS Space Product Assurance – Policy and Principles	Issue A
[Q20A]	ECSS-Q-20	ECSS Space Product Assurance – Quality Assurance	-
[Q20-09A]	ECSS-Q-20-09A	ECSS Space Product Assurance – Non-Conformance control system	-
[Q80B]	ECSS-Q-80B	ECSS Space Product Assurance – Software Product Assurance	Draft B
[E40C]	ECSS-E-40C	Software development Standard	-



# 3. GENERAL DESCRIPTION

# **3.1. Relationship to Former Projects**

The openSF project is "descendent" of a previous ESA-funded project, called ECSIM, intended to provide an End-to-end simulator for the EarthCARE mission. OpenSF project must be fully compatible with the previous ECSIM project, so OpenSF interfaces are compatible with the ones defined in the ECSIM project ([ECSIM ICD]).

The main issue in openSF was to extract the abstract and re-usable simulation functionalities that ECSIM simulator had in common with other E2E simulator projects. Beyond this point and after months of requirements study and functionalities testing, the first operational version of OpenSF was released.

Since the original OpenSF development, it has been (and continue to be) used by other ESA projects (for example GERSI, AIPC, SEPSO, S3-OGPP/OSPS). For each of those projects OpenSF is adapted in order to fulfil the project requirements and some of those adaptations and ideas are now part of the OpenSF "*core*". New features are included in OpenSF after a deep examination (consequences, drawbacks, backward compatibility etc...) performed by the management and development team.

# 3.2. Function and Purpose

In the frame of concept and feasibility studies for the Earth Observation (EO) activities, mission performance in terms of final data products needs to be predicted by means of so-called end-to-end (E2E) simulators.

A specific mission E2E simulator is able to reproduce all significant processes and steps that impact the mission performance and gets simulated final data products.

OpenSF is a generic simulation framework product being developed by DEIMOS Space, S.L.U. aimed to cope with these major goals. It provides end-to-end simulation capabilities that allow assessment of the science and engineering goals with respect to the mission requirements.

Scientific models and product exploitation tools can be plugged in the system platform with ease using a well-defined integration process. Figure 3-1 sketches this simple mechanism.



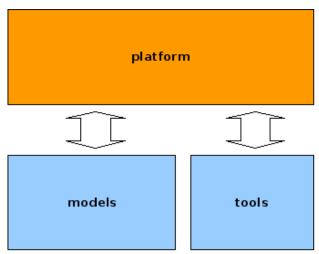


Figure 3-1: Integration of models and tools in openSF platform

Users can integrate every kind of executables as models and product tools because there is no programming language dependency. The integration is made at Operating-System level; therefore, it implies a minimal intrusion into code of scientific models.

The expected functionality and behaviour for OpenSF demands:

□ Flexibility and scalability in order to adapt models/algorithms that are formerly running in the existing simulator but also new ones that could appear in the future.

OpenSF must be also flexible enough to accept models written in different programming languages (IDL, Matlab, C/C++, Fortran 77 and Fortran 90).

OpenSF must also allow the integration of third party tools for data analysis and exploitation.

- □ **Manageability**, in terms of providing a unique application with a user friendly GUI for the operation of the functionality provided to the scientific community;
- □ Configurability for the management between models, simulations and sessions, i.e. input data needed for their execution. This configurability shall allow to define and select different configurations for a given simulation (e.g. one with more accurate models and one with simplified models, or one with a given failure scenario).
- □ **Modularity**. This requirement claims for a design where different modules perform well defined and differentiated functions while inter-module dependency is minimised. For instance, the system should be capable of inserting, deleting or modifying new elements such as the different models/algorithms.
- □ Versioning control of the models. As the model structure is well known, the framework shall provide configuration control of models, permitting to define a simulation with different versions of the constituent models.
- □ Data visualisation capabilities. The simulator shall provide the capability to visualise input (atmospheric scenarios) and output data (e.g., level 2 products or comparisons). The visualisation tools shall synthesize as much as possible information in the display. This functionality shall be fully integrated in the simulator's framework.
- □ System automation improvement. All operations shall be driven through the use of the GUI enabling the automatic consistency checking and out-of range checking avoiding thus the introduction of errors due to the manual file edition;



□ **Provision of a cost-efficient operations/maintenance**. The selection of open source cost-free packages for many of the system components ranging from the operating system itself up to different models intervening in the simulations enable a cost effective solution that is also extremely relevant to minimise costs associated to the exploitation of the simulator.

# 3.3. Environmental Considerations

Taking into account the above-mentioned limitation, for the **OpenSF development** the following environment shall be used:

- Operating system: Linux.
- □ Model coding languages: IDL, Matlab, ANSI C, C++, Fortran 77 or Fortran 90
- □ Shell environment for batch execution (bash, tcsh, Windows command line, Cygwin, Msys etc.)
- □ UML for the data model specification.
- Development language: Java using JDBC library for the interface with the RDBMS.
- □ RDBMS: MySQL.
- **D** Essential libraries for the current simulator will be:
  - XML libraries for ingesting the configuration files associated to each model
  - Integration libraries that form part of the OpenSF system. These libraries are described in [RD OSFI].
- For **Configuration Management** the following software shall be used:
- SVN for CM tasks.
- For **Project Management** the following software shall be used:
- □ Microsoft Project for planning and reporting of Project Management tasks.
- □ Microsoft Excel 2003 for reporting the software metrics to be included in the Progress Reports
- For Software Maintenance the following platforms shall be used:
- □ Mantis Bug Tracking system for SPR management and framework bugs.

For **Documentation** the following software shall be used:

- □ Word 2003 to generate the documentation.
- Adobe Acrobat (v7) to generate the PDF format to deliver the documentation via electronic media.

## 3.4. OpenSF version 2 added capabilities

This section contains the list of capabilities that shall be added to openSF version 2. The descriptions are basically taken from the proposal presented by DEIMOS in response to the Maintenance Request MR01, issued by ESA. Thus, as the proposal's contents have been agreed by DEIMOS and ESA, these sections shall represent the user requirements in order to establish the traceability between the SRD and the RB, presented in section 5.



### 3.4.1. Multiple repository/processing chain capability

Version 1 of openSF admits only the definition of one simulation chain, and from there, the definition of models, simulations and sessions.

A processing or simulation chain is a set of processing steps where each step represents a decisive processing stage in the chain. An example of a processing chain with 4 stages is depicted hereafter.

Processing/Simulation Chain					
Stage 1	Stage 2	Stage 3	Stage 4		
Atmosphere	Forward processing	Instrument	Retrieval processing		

Figure 3-2: Definition of a processing chain

A simulation is a subset of stages from the simulation chain, composed by one or more of the processing stages from the simulation chain.

Upon building a simulation, models are associated to all stages defined for that simulation. Thus, the simulation shown in the example below, is constituted by three processing stages. In this case, each one is covered by one model.

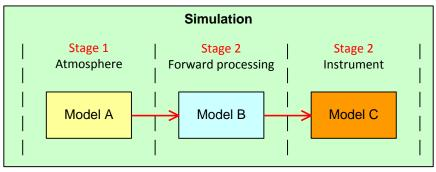


Figure 3-3: Definition of a simulation

openSF version 2 shall allow the possibility to define more than one processing chain within the same openSF instance. Thus it would be possible to hold simulations for more than one mission, or to define variations of the processing chain for one mission.

This change implies the development of a simple database manager that handles the different simulation scenarios for every mission. This database manager will create different tables for every mission allowing users to switch between missions at the openSF startup or when it is demanded.

### 3.4.2. Parameter Editor

A parameter management tool shall be integrated into openSF for creating and editing parameters as well as setting relationships between them with the objective to ensure the consistency of the models' configuration.



Code

Issue

Date

Page

OpenSF parameter management system shall be composed of two software modules, a parameter rule editor and a parameter editor.

The **Parameter Rule Editor** shall be used offline, before the simulation definition etc, and consists in a simple grammar and a graphical editor allowing the user to define a set of rules. These rules will be used to validate the parameters entered by the user in the session definition stage.

The **Parameter Editor** shall represent a graphical interface to visualize and edit the configuration parameters that participate in a simulation.

#### 3.4.2.1. Parameter Rules - Grammar Definition

A simple grammar shall be designed for defining the rules that govern the parameter editor. This grammar shall be based on a XML syntax, detailed below.

A single rule is composed of:

1. A unique rule identifier

<rule id="ID">

- 1. An operation tag, nested to the identifier. There are 3 operation types:
  - <u>Condition</u>: <condition type="ConditionType">. Condition type is a list of the most used logical operators (equals, exists, greater than, etc ...)
  - <u>Action</u>: <action type="ActionType">
  - **IF statement**: nested to an "if" tag, a condition and an action.

This grammar allows the user to define rules (conditions, constraints etc...) when setting the models' parameter during the session definition or edition.

#### XML Rules File Sample

```
<?xml version="1.0" encoding="UTF-8" standalone="no"?>
<rulesFile>
  <rule id="ID Number 1">
     <condition type="EQUALS">
       <value name="PARAM NAME">
       <value name="PARAM NAME">
    </condition>
  </rule>
   <rule id="ID Number 2">
     <condition type="EXIST">
       <parameter name="PARAM NAME">
       <parameter name="PARAM NAME">
       <parameter name="PARAM NAME">
    </condition>
  </rule>
  <rule id="ID Number 3">
    <if>
       <condition type="EQUALS">
         <value name="PARAM NAME">
         <value name="PARAM NAME">
       </condition>
       <action type="EQUALS">
         <value name="PARAM NAME"/>
            <constant value="WHATEVER"/>
       </action>
```



</if>
</rule>
</rulesFile>

OpenSF also provides a graphical front-end for the creation and edition of this grammar. A draft of this form is shown below.

New Rule	Condition:EXIST	•		
Rule ID	Туре	Description		
Rule1	Condition:EQUALS	Value of Parameter A must be		
Rule2	Iteration	While #Iterations do something		
Rule3	Condition:EXIST	Parameter A and B must exist		
Rule4	Condition:EQUALS	Value of Parameter C must be 3		
Load File Save File	- 			
Accept Cancel				

Figure 3-4: Parameter rule editor. Draft design

#### 3.4.2.2. Parameter Editor

The Parameter Editor is a graphical interface to visualize and edit the configuration files involved in a simulation. Thus, <u>Figure 3-5</u> presents the parameter viewer, which is accessible from the session interface in a dedicated tab for the session parameters edition. From this screen users can access to the Parameter Editor by clicking the corresponding button.

st of parameters			🔿 Parameter 🖎	itor 🖗 Iterate parameters
Parameter identifier	Description	Units	Туре	Values
Parameters				
C Global	Global configuration parameter			
— 🗋 mission.missionName	Name of the mission		STRING	Formosat2_PAN
— 🗋 mission.missionId	2 char mission Id		STRING	F2_PANButton for launching
🚽 🗋 mission.instrument.spatialResolu	ti Mission spatial resolution		FLOAT	2 Parameter Editor
— D mission.instrument.bands.nBands	Number of bands		INTEGER	
— 🗋 mission.instrument.bands.bandld	s Names or Ids for the bands		STRING	PAN
— D mission.instrument.nDetectors	Number of detectors		INTEGER	1
— D mission.instrument.staggeredCon	fi		BOOLEAN	TRUE
— D mission.instrument.detectorsCoor	d detector 1 coordinates		INTEGER	0,0
— 🗋 boolTest	boolean vector for testing		BOOLEAN	TRUE,TRUE,FALSE,TRUE,
— 🗋 projectionAngle	Projection Angle		FLOAT	45
— 🗋 geoCoordinates	Geographical coordinates of th		FLOAT	1.1 2.2 3.3 4.4 5.5 6.1 7.2 8.3
<ul> <li>geolocationError</li> </ul>	Worst case geolocation error,		FLOAT	2.5
— 🗋 solarConstRad	Solar constant radiance, used t		FLOAT	11.8
Nutrie Description block Description	Block processing enabled or not		BOOLEAN	TRUE -

#### Figure 3-5: Simple parameter viewer

In the parameter editor users are able to:



- Open a rules file in order to validate a set of parameters with it.
- **□** Edit the parameter rules file.
- □ Check the errors through an information log panel.
- □ Visualize all the parameters of a configuration file with an intuitive tree view.
- □ Create and delete parameters.
- **□** Edit the values of a parameter.
- □ Save the configuration file.

A screenshot of the Parameter Editor can be seen hereafter.

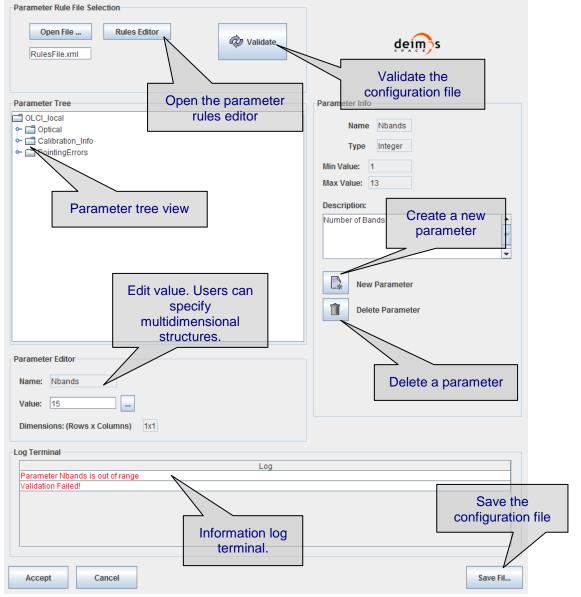


Figure 3-6: Parameter Editor

© DEIMOS Space S.L.U., 2013



### 3.4.3. Multi-language model support

openSF version 1 offers native support for model integration in the three most common scientific programming languages: ANSI C, C++ and Fortran 90. For that, openSF is delivered with integration libraries in these programming languages so that models can be developed using a specific API for satisfying a series of interface requirements that openSF demand for working correctly. More information can be found in [OSFI].

OpenSF v2 shall extend the model integration by supporting additional programming languages. These are IDL, Matlab and Fortran 77.

The work needed to fulfil this task implies to develop the integration libraries in these new languages and to test the model's integration adequately. For that, models shall be implemented using the OSFI functions, simulations with these models shall be created and run to check that the behaviour is as expected.

The development of a Fortran 77 interface will be based on a wrapper over the common OSFI C++ libraries. This mechanism is the one used for the libraries in ANSI C and Fortran 90.

Matlab and IDL interfacing issues are specified in the reference document [OSFI]. For these two languages, specific development licenses are needed for the libraries implementation to cope with the three different platforms where openSF is supported.

# 3.5. OpenSF version 2.2 added capabilities

This section contains the list of capabilities to be part of openSF version 2.2 that have been requested by ESA in [MR02]. Following the same approach as in section 3.4, as no user requirements have been specified, the next sections provide a detailed description of the new capabilities, basically extracted from the proposal DEIMOS submitted in response to that Maintenance Request.

### 3.5.1. Parameter Perturbation

The idea is to improve the Sensitivity analysis approach provided in openSF by combining it with the perturbation functions used in SEPSO.

In openSF version 2.0 users can perform sensitivity analysis of certain parameters by creating iterative sessions. This is a powerful feature that helps to run a large number of simulations by changing values of the configuration parameters.

Furthermore, the development of SEPSO introduced some extended capabilities in openSF on this respect. Multiple executions for the same model where possible, each run corresponding to a different set of configuration parameters drawn statistically according to probability distributions. The result of the executions is averaged to come up with a mean and a sigma values, that is, there is a XML product with the mean values, another with the standard deviation ones.

The idea for openSF v2.2 is to combine the statistical functions from SEPSO into the sensitivity analysis capabilities of the current openSF so that new numerical sequences can be created and therefore to have a simulation tree able to run with the combination of all parameter values.

Next subsections describe the HMI features that enable to attach the new perturbation functions to parameters, and the full list of these statistical functions that shall be applied.



#### 3.5.1.1. Perturbation Parameters - Human Machine Interface

The definition of a perturbation required to implement a new software module in the framework, developed under the SEPSO project frame. This software module consists in a dedicated HMI where users can easily define any of the supported perturbation functions (analytical, random etc...) for a set of configuration parameters.

Figure 3-7 shows the main frame of the Parameter Perturbation interface.

erturbation Selection		
Select Perturbation Type:	Random <	
erturbation Definition		
Type: Random	Property	Value 0.01
	scale	0.01
	shape	0.01
Add Point		
Del Point		
Add		
Add		
Del.		
	5	
erturbation Tree		
🕈 🗂 ATM.aerosol.aerosol_visibility		
🛉 🛶 gamma		
- 🗋 location - Value = 0.01		
— 🗋 scale - Value = 0.01		
🗕 🗋 shape - Value = 0.0		
- 🗂 SRF.obs_win_PROSAILH.cs		
erturbation PreView		
Number of shots: 5		
Number of Shots.		
Min Perturbation Time:	1 Max Perturbation Time: 10	
	·	
	1 Max Perturbation Time: 10 Open File	
	·	
	·	
	·	

Figure 3-7: openSF Parameter Perturbation interface

The description of the Parameter Perturbation graphical interface is given below (extracted from SEPSO's SUM, [SEPSO\_SUM]):

□ The upper part of the window includes the type of error associated to a parameter. Several types of functions are available to the user. Upon selecting one (*random gamma* distribution in Figure 3-7), the "Perturbation Definition" area will change to indicate which parameters for the function are necessary (for instance, the typical Gaussian distribution needs a mean value and a sigma or standard deviation). For the random gamma the parameters are location, scale and shape. Once the distribution of error is fixed writing values in the "Value" column, it is necessary to move to the lower panel "Perturbation Tree".



- □ The Perturbation tree shows all the configuration parameters where a perturbation can be included. If nothing is attached there is a label that reads "no perturbation".
- □ To add a perturbation to a given parameter (*aerosol visibility* in Figure 3-7), click on the parameter then select the button "add" above the perturbation tree. This will change the "no perturbation" label into a label indicating the perturbation defined in the upper part of the window (in this case a gamma function). Notice that the values for each of the parameters of the error perturbation is also shown besides the parameters perturbed.
- □ The last point is to include the number of shots, that is, the number of times the module will be executed. In each of the runs the perturbation function will have a different value, following the distribution selected in the "Perturbation Selection" frame in the upper part of the window. The number of shots is at the end of the window "Creating a new perturbation".
- □ If the error function assigned to the parameter is an analytical one, it is assumed that the perturbation per shot actually can be represented by a time series. For example, it could be a perturbation  $Y = cos(\Omega^*t)$ ; then *t* values (in number equal to Number of shots) will be drawn between "Min Perturbation Time" and "Max. Perturbation Time". Note that the step between points is as usual (max-min) / number of shots

#### 3.5.1.2. Parameter Perturbation - Error Functions

The list of currently implemented error functions extracted from [OSFEG] is:

#### 3.5.1.2.1. Deterministic Functions

Deterministic functions are those whose value it is known in all the time domain.

#### □ <u>Affine</u>

Calculates the perturbation as an affine value. An affine transformation consists in a linear transformation and a translation.

• error = a1 + a0 \* t

#### □ <u>Bias</u>

Calculates the perturbation as a constant value.

#### Linear

Calculates the perturbation as a linear value:

• p = a \* t

This is a particular case of affine transformation when translation variable is equals to 0.

#### **Parabolic**

Calculates the perturbation as a parabolic value.

•  $p = a_0 + a_1 * t + a_2 * t^2$ 

#### **Polynomial**

Calculates the perturbation as a generic polynomial value. This function has as many float parameters as degrees of the desired polynomial plus one.



#### □ <u>Step</u>

Calculates the perturbation as step function.

- if simTime  $\langle t \rangle = p = a_0$
- if simTime >  $t \Rightarrow p = a_1$

#### □ <u>Sinusoidal</u>

Calculates the perturbation as sinusoidal function

- p = a \* sin(2 \* pi \* f \* t + phi)
- f(Hz)
- phi(deg)
- t(secs)

#### **Tangent**

Calculates the perturbation as tangent function

- p = a \* tan(2 \* pi \* f \* t + phi)
- f(Hz)
- phi(deg)
- t(secs)

Remember that the tangent function have singularities when the angle evaluated is (+-)\*n\*pi/2.

#### 3.5.1.2.2. Sampling Functions

Error Generation libraries implement 3 interpolation methods, linear, polynomial and spline sampling. In order to define the points of the interpolation there is a common set of variables that are listed below.

- xMin: Min value of abscise axis
- xMax: Max value of abscise axis
- step: Increment between abscise values

The number of points must be :

$$\frac{xMax - xMin}{step} = nValues$$

#### Linear Sampling

This function makes an interpolation with the given points assuming it follows a linear rule. In out of range values

#### **Polynomial Sampling**

This interpolation method builds a polynomial grade n, being n the number of specified points. This interpolation minimizes the Least Square Error. Ref: Neville Method.

#### □ <u>Spline Sampling</u>

Interpolate the given "n" points with Cubic Splines Method.

#### 3.5.1.2.3. Non-deterministic Functions

Common random function implementation with seed management for testing purposes.



- Beta Distribution
- Gamma Distribution
- Exponential Distribution
- Normal Distribution
- Uniform Distribution
- Poisson Distribution
- Truncated Gaussian Distribution
- Uniform Discrete Distribution
- Distribution with custom Probability Density Function

They return the value of a random variable generated with a custom pdf given. It is only recommended to use it by expert developers/scientists.

#### 3.5.1.2.4. Binary and Composite Operations

Error Generation Libraries implements the basic mathematical operations in binary mode. The operations implemented are:

- Addition
- Subtraction
- Multiplication
- Division
- Exponentiation
- Root

Composite operations consist of a deterministic function with one or more of its parameters following another function or binary operation.

#### 3.5.1.3. Multiple Run Handling

During the openSF training session ESA proposed to evaluate the impact in openSF to manage multiple executions of one or more models within a given simulation, as illustrated in <u>Figure 3-8</u>.

This is the case of models that need to handle n acquisitions, and therefore cannot continue to the next processing stage until the n instances have been completed.

		Code	:	OPENSF-DMS-SRD-001
deimos	OPENSF	Issue	:	<u>3.2</u>
	System Requirements Document	Date	:	<u>15/01/2014</u>
SPACE		Page	:	30 of 88

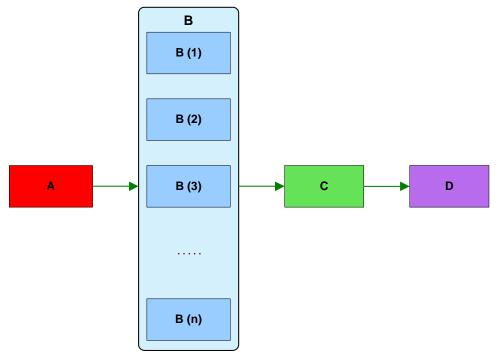


Figure 3-8: Simulation with a model executing N times

DEIMOS has experience handling this topic in past projects such as SEPSO, where a specific mode (named FULL Mode) was defined involving multiple runs for the same model, each one having a different set of configuration parameters. It has been further demanded in the BIOMASS E2E simulator project, and has been solved at the model level, this is, the model itself is in charge of setting the loop for the algorithm invocation, and the collection and preparation of the output data, to be in line with the next model's inputs.

The new approach for multiple runs in openSF version 2.2 is summarised hereafter.

OpenSF iteration of parameters has been previously based on the combination of all possible values. This approach results in an exponential increasing number of executions depending on the number of parameters being iterated and the number of parameter values (i.e. the iteration of two parameters with ten different values each one involves one hundred executions)

In many cases the solution provided by openSF is not the optimal one, statistical models (as in SEPSO case), models that need to run in different modes for each simulation (Sentinel 3 processors) or models that need to be executed more than one time depending on a parameter (BIOMASS acquisitions). For coping with the needs of such simulators, two new possibilities will be implemented for handling iteration/perturbation of parameters or multiple runs. Each model can be configured with different parameter perturbations/iterations, no extra simulations shall be setup just a loop is introduced executing the model "*N*" times. Note that the output files/folders of each model will be the same and consequently **it is model responsibility the handling of this issue**.

The other approach that will be added is the possibility of setting up a number of simulations equal to the number of shots configured for the perturbations of each model (this approach has a constraint, all model perturbations shall be set-up with the same number of shots, the no-perturbed ones will be re-run with the same parameters). This approach is presented in Figure 3-9.



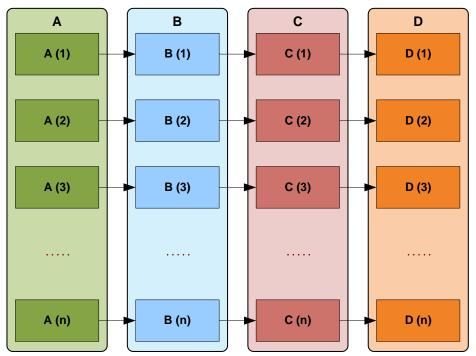


Figure 3-9: Number of simulations equal to the number of defined shots

### 3.5.2. Parameter Editor and Perturbation integration

The parameter editor, currently an external tool separated from openSF, shall be embedded in openSF.

- □ A new button will be added in the Session Edition window in order to launch the Parameter Editor with the session correspondent configuration files already loaded.
- □ A menu will be added in order to launch Parameter Editor from openSF MMI.
- □ For the perturbation integration a new button will be added in the Session Edition frame allowing users to create and modify the perturbations explained in section 3.5.1.

### 3.5.3. Tool Management

Currently openSF supports the association of one tool to one file extension (E.g, the Gimp tool is associated to jpg files). The proposed activity is the implementation of a mechanism allowing to associate more than one file extension to a single tool. In the example provided before, the Gimp tool could be also associated to gif, and png file types.

### 3.5.4. Check Output Generation

OpenSF currently uses the command line calling convention (see [ICD]) to communicate each model where the output files must be written in order to properly connect the rest of models within a simulation chain. Nevertheless openSF relies on the model and does not check if output files have been successfully created or not.

It is proposed the addition of a basic mechanism to check if an executed model has written the output files specified by openSF. The result will be a new log message warning the user about the result of this checking operation. The log message will be presented as a *Warning* in the Session Execution window.



Session progress			Session Time: 0h:0m:4s		
100%					
Model progress			Model Time: 0h:0m:2s:97		
100%					
Session execution finish	hed				
	massagas				
Show non-formatted	messages				
Show non-formatted	messages				
	l messages				
Show non-formatted Messages log Date and time		Message	Source		
Messages log	l messages Type System	Message Session execution wa			
Messages log Date and time	Туре	Message Session execution wa Simulation finished			
Messages log Date and time 20101025163033642	Type System	Session execution wa Simulation finished	Session: Breakpoints 🔺		
Messages log Date and time 20101025163033642 20101025163033642	Type System System	Session execution wa Simulation finished Model execution was	Session: Breakpoints Sim: TwoModelsSim Model: OSSModule (1.0)		
Messages log Date and time 20101025163033642 20101025163033642 20101025163033641	Type System System System	Session execution wa Simulation finished Model execution was Finishing model execu	Session: Breakpoints Sim: TwoModelsSim Model: OSSModule (1.0) Model: OSSModule (1.0)		
Messages log Date and time 20101025163033642 20101025163033642 20101025163033641 20101025163033630	Type System System System Info	Session execution wa Simulation finished Model execution was Finishing model execu ObservingSystem::0b	Session: Breakpoints Sim: TwoModelsSim Model: OSSModule (1.0) Model: OSSModule (1.0) Model: OSSModule (1.0)		
Messages log Date and time 20101025163033642 20101025163033642 20101025163033641 20101025163033630 20101025163033630	Type System System System Info Info	Session execution wa Simulation finished Model execution was Finishing model execu ObservingSystem::0b ProductWriter::Writing	Session: Breakpoints Sim: TwoModelsSim Model: OSSModule (1.0) Model: OSSModule (1.0)		

Figure 3-10: openSF Session Execution window

### 3.5.5. MATLAB errors inclusion

This new feature is the inclusion in the OSFI libraries of some error messages that are silently reported by MATLAB and consequently not captured by openSF. An example is the out of memory error when MATLAB is not able to allocate more memory for one model.

Additionally this activity will study the performance of openSF regarding the management of MATLAB and IDL processes as it has been reported that openSF introduces an overhead when running models written in these languages.

## 3.5.6. Extended log capabilities

#### 3.5.6.1. Record the model execution time

As shown in Figure 3-10, upon completion of a session execution, openSF presents the total time of the session. This time is stored in the openSF database for later access from the Session Results view.



General prop	erties				
Identifier	s_test_session.20101025163028345		Date / Time Duration Status Last model	5s Successful	
Description	Session for testing the openSF breakpoints system. dms				
Session setu					
List of log					
Date a	and time	Туре	Messag		
20101025	163033642 163033642 163033641	System S	Session execution w Session: Breakpoint  Simulation finished Sim: TwoModelsSim Model execution wa Model: OSSModule (		
and the second se	163033630		Finishing model exe Model: OSSModule (		

Figure 3-11 openSF Session Results View

On the other hand the time spent by each of the models involved in a simulation is not stored anywhere and consequently this information is lost (although this is not completely true, as the session log contains the date and time of log messages so the information can be retrieved).

It is proposed to store in the database the time spent by all models within a session. The session results will be also slightly changed in order to present to the user the *"Model duration"*.

The model duration interface will graphically show the time consumed by each model within a session.

#### 3.5.6.2. Change date and time format in log messages

As shown in <u>Figure 3-10</u> and <u>Figure 3-11</u> the current log message contains a *Date and time* field that is presented using the format "*YYYYMMDDHHmmSSsss*", with *sss* denoting miliseconds. This time format is not easy understandable by users so it is proposed to change it to a more comprehensive one.

The new format proposed is the UTC ASCII one "*YYYY-MM-DD HH:mm:SS:sss*". Example: 2016-04-16 18:00:01:000. In this improvement it is not needed to change the way openSF internally handles dates, only the way it is presented to the user.

#### 3.5.6.3. Change session results name

This update refers to the same issue presented above but applied to the name of the session executions. The proposed session naming is presented below.



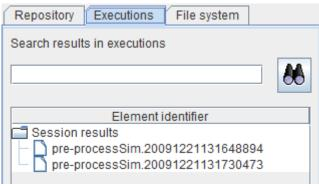


Figure 3-12 openSF Executions Tab

#### 3.5.6.3.1. Simplify session results directory names

openSF approach for naming session execution directories as well as session execution supporting files involves the use of names with a timestamp. The use of a timestamp is meant to ensure a unique identification of the session folder and files. Nevertheless, upon openSF user's request, it was identified that handling such names with timestamp is not "user-friendly". In order to overcome this inconvenience openSF shall support a more user-friendly naming.

In order to simplify session results directory names symbolic links shall be used. Each time a session is executed a Linux symbolic link shall be generated in the file system with the name of the session being executed and pointing to the corresponding session execution directory. Each time a session is re-run the symbolic link is re-generated pointing to the latest session execution (the one with the latest timestamp).

#### 3.5.6.4. Detached log window

It is proposed that execution log window can be detached from main frame and therefore maximized as much as computer screen allows.

#### 3.5.6.5. Show all terminal messages in execution log window

It has been additionally requested that all the messages shown on the xterm from which openSF is launched shall appear in the log.

For example on the log it can be seen only "model has crashed" but on the xterm there is a "error while loading shared libraries"

Thus, the load area of the openSF would have two simultaneous log windows, one with well formatted messages and one with unformatted / system messages.

### 3.5.7. Keyboard shortcuts

Currently openSF provides a basic mechanism that allows the use of keyboard shortcuts in the openSF main frame. Users have reported that it is not strong enough and it is proposed to extend it for the most representative openSF functionalities such as run a session or launch the Parameter Editor.

Additionally is also proposed the association of a key for some specific buttons. For instance, "A" accept, "C" cancel, "D" delete etc...

### 3.5.8. OSFI

There has been also a request to change the C OSFI library in order to include a log function that accepts messages with variable fields, similar to the printf function in C.



### **3.5.9.** Backup and Import/export capabilities

Currently openSF does not provide any mechanism to perform the following operations:

- □ Backup of the openSF entities structure (stages, models, simulations etc...)
- □ Import/export of sessions

An enhancement for openSF is the implementation of these operations. An overview of the implementation details is given in the next two sub-sections.

#### 3.5.9.1. Backup of the openSF entities

The implementation of this new capability will consist on the addition of a "Backup" action to the Database/Repository existing capabilities (new database, delete, import etc...).

This backup operation will perform a dump of a selected repository, creating a SQL script ready to be executed and imported in other openSF instance installed in any other machine. This capability is related with the administration mechanisms of MySQL database (*mysqldump*).

#### 3.5.9.2. Import/export mechanism for sessions

The steps to be performed by the import/export capability will be:

#### **Export session**

- □ Create an SQL file listing all elements (stages, descriptors, models, simulations, etc.) comprising the desired session to export.
- □ Create a compressed file containing all files needed for the execution of the session, as well the archives obtained from the executions of that session.

#### **Import session**

- □ Execute the SQL file produced as the outcome from the export operation, and check that all entities related with the imported session are available in the openSF repository.
- □ Create a folder with the new session containing all data included in the compressed file created by the export capability.

### 3.5.10. GUI isolation

It has occurred many times that openSF is running a time-consuming simulation and the user has accidentally closed the GUI. This action causes to kill the running simulation, losing all generated data (log and intermediate products) of the running model.

What is therefore proposed is to display a dialogue box informing the user about this circumstance when closing the GUI.



## 3.6. OpenSF version 3 added capabilities

[CR1] lists the activities to be implemented as part of the openSF release 3. They are:

- **REQ-1**: Parallelisation. Implement a basic scheduler at simulation level
- □ *REQ-2*: Removal of logs from database
- □ *REQ-3*: Simplify the model management chain, including the capability to run sub- chains, and the use of mandatory & optional inputs files.
- $\square$  *REQ-4*: Possibility to switch or select a model version before launching a session, instead of defining a new simulation
- *REQ-5*: Possibility to remove intermediate data during the simulation executions
- □ *REQ-6*: Support for introducing statistical behaviour at model level. This implies the availability of OSFEG libraries, which were part of previous contracts using openSF.
- □ *REQ-7*. Capability to bypass/switch-off models
- □ *REQ*-8. Capability to copy elements (models, simulations, descriptors)
- □ *REQ-9*. Rerun a session from a certain point, with previous data
- □ *REQ-10*. Export capability, i.e. save model configuration file in database, check integrity
- **REQ-11.** Convert SQL syntax into XML for defining elements of OpenSF externally

They are analysed and described in the following sections.

### 3.6.1. Parallel processing

#### 3.6.1.1. Parallel Processing Needs

The necessity of high throughput systems in simulation environments, especially in space software systems, where the complexity of some algorithms/processes is high and the volume of data to process can be huge. This fact together with some of the most popular simulator applications such as sensitivity or uncertainty analysis, which typically require a lot of executions, make high performance implementations a design goal when developing simulation systems.

Particularizing for E2E simulators, some of the tasks that have classically required more processing resources have been:

- □ Forward models simulating physical or weather analysis (radiative transfer models etc...)
- □ Scene generators for complex acquisition instruments
- □ Line-of-sight models, atmosphere ray tracing.
- Montecarlo analysis
- □ Processing of huge satellite images in several bands and with high resolutions.

There are a lot of parallel technologies within the software community. Among them, and considering the man cost and implementation complexity, DEIMOS chooses the **<u>multicore programming</u>** for the parallel computing in openSF.



A **multi-core processor** is a single computing component with two or more independent actual processors (called "cores"), which are the units that read and execute program instructions. The improvement in performance gained by the use of a multi-core processor depends very much on the software algorithms used and their implementation. In particular, possible gains are limited by the fraction of the software that can be parallelized to run on multiple cores simultaneously (Amdahl's law).

Multicore is typical implementation of the Divide and Conquer programming paradigm making it suitable for any problem where this theory can be applied.

### 3.6.1.2. openSF Multicore Adaptation

openSF target system is typically a computer or server. The popularization (cost reduction) of multicore processors implies that currently almost every target computer has two or more cores. Furthermore Java provides a set of tools for thread scheduling and synchronization allowing openSF to launch different simulation models in different cores.

Below these lines we describe an example of multicore technology application using openSF. For sake of clarity, it is assumed that each model involved consumes one processing time unit

<u>Figure 3-13</u> presents a simple simulation chain involving four models and their dependencies. <u>Figure 3-14</u> depicts the old concept of a single thread simulation execution within openSF. We see that the total execution time of the full simulations is 4 units.

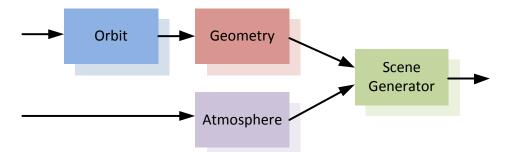


Figure 3-13: Example of a simulation

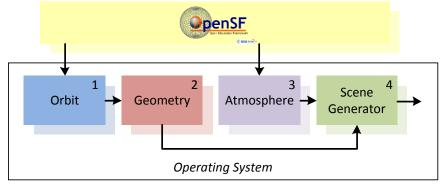


Figure 3-14: Single thread execution

Figure 3-15 below presents the same simulation execution but run in a bi-core machine with the openSF multicore support. The execution time is 3 units.

		Code	:	OPENSF-DMS-SRD-001
deimòs	OPENSF	Issue	:	<u>3.2</u>
	System Requirements Document	Date	:	<u>15/01/2014</u>
SPACE		Page	:	38 of 88

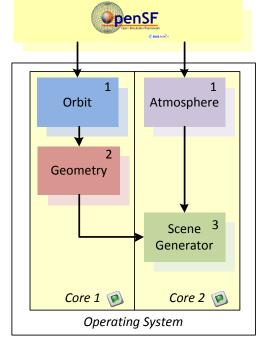


Figure 3-15: Multi-thread, parallel execution

# 3.6.2. Removal of logs from the database

It is proposed in [CR1] to remove the storage of logs from the database aiming to prevent the database from being overloaded due to the big size of log messages that a session/simulation execution may involve. Log sessions shall be kept as files that are stored as part of the session execution data. They can therefore be consulted at any time by users from the openSF HMI.

# **3.6.3.** Simplification of the management of the model chains

The purpose of simplifying the management of simulations comes from users that have demanded more flexibility in the execution of a given chain. If there is a chain A+B+C, and later on, the aim is to run A+B, it becomes unfriendly the need to define a new session / simulation for A+B only.



Figure 3-16 Simple model chain

Imagine the first executable (Model A) is a very time-consuming model that can be executed once to feed subsequent models. The idea is therefore to permit users to create a sub-chain with models B and C using the same simulation definition. The execution will take as input (for Model B) the outputs of model A, previously stored from another execution.

Please notice the problem can be solved with the current version of openSF, by creating two different simulations (one with only Model A and another one with Models B+C), and that is precisely something that we want to avoid with this solution.



# **3.6.4.** Select model versions for a simulation execution

Similarly to the above, and in order to make more flexible the definition of a given simulation, it is proposed to permit to select a specific version of a model for a simulation execution.

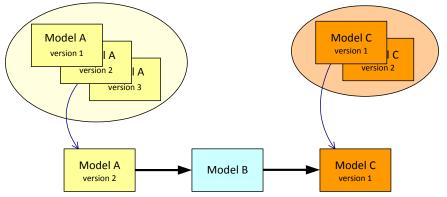


Figure 3-17: Model chain with different model versions

# 3.6.5. Removal of intermediate data

openSF stores all data produced as output of the running models of simulations. The purpose of this capability is to permit the possibility to user to decide whether they want to remove all the intermediate data generated as part of a simulation execution.

Thus, in the example provided in the figure below, if the user selects the removal of intermediate data, the files coloured in red would be removed once the simulation has been completed.

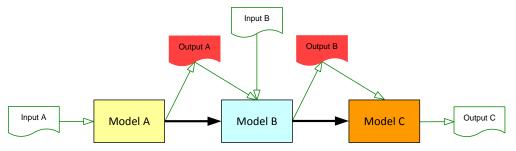


Figure 3-18: Removing intermediate data of a simulation

# 3.6.6. Integration of OSFEG

This capability deals with the inclusion of OSFEG into openSF. OSFEG is a set of libraries that provide primitives for the generation of analytical and stochastic perturbations, or a combination of them, that can be invoked from models participating in openSF simulations.

# 3.6.7. Bypass/switch-off models

This functionality enables users to switch off certain models when running simulations. As a result, openSF will inform the user of the data files needed to be provided due to the omission of models.



# 3.6.8. Copy elements

Functions to copy elements currently do not exist in openSF. It is certainly a useful operation that can ease the definition of simulation elements to user.

Thus, it is proposed to include new functions to copy descriptors, models, and simulations. Thus users shall only need to define a new name of the copied element.

# 3.6.9. Rerun a session from a previous point

This capability is very much related to the "Bypass/switch-off models" function, but in this case, the objective is to rerun a simulation avoiding a number of models from the beginning of a simulation.

It happens many times that a simulation is constituted by a very time consuming model at the beginning leading to long delays for the simulation to complete.

The idea is to avoid these situations by permitting users to skip models at the beginning of the simulations, and therefore start them from a certain point. However, the data from non-executed models is needed for the re-run. Before executing the simulations the user needs to define the data files needed for the run.

The figure below shows a simple example. Models A, B and C constitute the simulation. If we want to rerun it but starting from B, we need to provide the output of Model A, from a previous run.

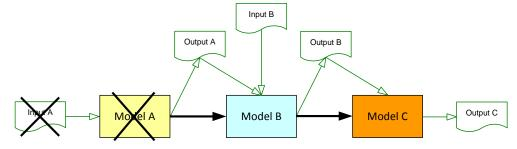


Figure 3-19: Run simulation from Model B

# **3.6.10.** Export capability

The capability deals with the possibility of exporting the data associated to a model that has already taken place in a simulation. Thus, the data exported of the model is comprised by the configuration and the input files.

We assume that the inverse operation is also requested, meaning that a model can be imported into an openSF instance from the data obtained from the export operation. As the contents of the export relate to data files, it is required that the model exists in the target openSF instance.

# 3.6.11. Convert SQL syntax into XML for element definition

This capability is related to define openSF elements externally, not using the HMI. Thus, IO descriptors, models, simulations and session can be managed via XML files.



# 4. SYSTEM REQUIREMENTS SPECIFICATION

# 4.1. Requirement Naming Conventions

The following conventions will be used for the derived system requirement naming: All system requirements will be named as

### SR-XXX-NNNN/VER

### where:

XXX represents the type of software requirement, which for OpenSF, are the following:

- CON Software Configuration and Delivery Requirements
- FUN Functional
- IMP Design and Implementation Constraints
- INS Adaptation and Installation
- INT Interfaces
- MAI Maintainability
- OPE Operational
- PER Performance
- RES Resources (Hardware and Software)
- SAF Safety
- SEC Security and Privacy
- VVA Verification, Validation and Acceptance
- NNNN is a number providing an ordering within each requirement type. It starts at 0010 and two consecutive requirements are increased in 10 to allow the introduction of additional requirements in later versions of the document.
- VER is the openSF version where the requirement was introduced or last changed.

Each requirement is presented in a tabular form constituted by four fields:

- 1. System requirement identifier
- 2. Validation method for the requirement:
  - **Test** (T) Execution of the element under certain conditions to check the outputs corresponding to particular inputs;
  - **Inspection** (I) Exhaustive evaluation of the code by manual reading;
  - Analysis (A) Deduction method applied to documentation, code, test results, etc; it is partially or totally automated;
  - **Review** (R) Review of project documentation.



- 3. Traceability to the [SOW] requirements. Additionally new requirements, not present in [SOW], have been traced to [MR01].
- 4. Requirement text

# 4.2. Functional Requirements

The OpenSF software functional requirements are basically described below according to [SOW].

# 4.2.1. General

SR-FUN-0010/1.0	Т	FUN-010/FUN-030/FUN-040/FUN-110/F	FUN-210		
OpenSF shall provide a framework including functions to perform:					
Model management					
Simulation management					
Session management					
Session execution					
□ Session results post-processing	and visualisation.				
SR-FUN-0020/1.0	Т	F	FUN-070		
OpenSF shall manage the addition execution).	of breakpoints durin	ng the session definition (just before the se	ession		
SR-FUN-0030/1.0		FUN-040/FUN-130/FUN-150/F	FUN-160		
OpenSF shall include a mechanism	to integrate third p	arty tools.			
SR-FUN-0040/1.0	Т	F	FUN-250		
OpenSF shall allow the access to th	e help system throu	igh a user-friendly interface.			
SR-FUN-0050/1.0	R	F	FUN-300		
OpenSF shall include a splash scree the start up of the application.	en system allowing	the users to change the displayed screen d	luring		

# 4.2.2. Model management

SR-FUN-0060/1.0

OpenSF shall provide access to the models contained in the system.

Т



SR-FUN-0070/1.0	Т	FUN-170
OpenSF shall provide a func	tion to add a new model into the system.	
SR-FUN-0080/1.0	Т	FUN-170
OpenSF shall accept as input	for the model creation:	
Model identifier		
Model version		
□ Type (Stage)		
Description		
□ Author		
□ Source code		
□ Binary code (compiled so	purce)	
□ XML file schema, includ	ing configuration parameters that defines	the model's behaviour
□ IO specification.		
SR-FUN-0090/1.0	Т	FUN-170/INT-040/CON-100
OpenSF shall accept models	that comply with the corresponding openS	SF ICD.
SR-FUN-0100/1.0	Т	FUN-170
DELETED		
SR-FUN-0110/1.0	Т	FUN-170

SR-FUN-0100/1.0 DELETED	1	FUN-170
<b>SR-FUN-0110/1.0</b> DELETED	Т	FUN-170
<b>SR-FUN-0120/1.0</b> DELETED	Т	FUN-170

SR-	FUN-0130/1.0		Т			FUN-170	)/INT-0	30/IN	T-050	
~					 					

OpenSF shall accept as IO specification descriptors that identify the input data files read by the model and the output data files the model produces as result.

SR-FUN-0140/1.0

Т

FUN-170

OpenSF shall present the list of available IO descriptors to the user when specifying the IO files of a model permitting the user to select one associated to its model's input or output data.

		Code	:	OPENSF-DMS-SRD-001
deimos	OPENSF	Issue	:	<u>3.2</u>
	System Requirements Document	Date	:	<u>15/01/2014</u>
SPACE		Page	:	44 of 88

SR-FUN-0150/1.0	Т	FUN-170		
OpenSF shall permit the creation of new IO descriptors in case the ones present in the system are not suitable to the model being created.				
SR-FUN-0160/1.0	Т	FUN-170		
OpenSF shall provide a function	to delete the IO descriptors.			
SR-FUN-0170/1.0	Т	FUN-170		
· · ·	e deletion of an IO descriptor, OpenSF shall remove all the r use. It includes models and consequently simulations and sess			
SR-FUN-0180/1.0	Т	FUN-170		
OpenSF shall accept as input for	-			
	identifies the IO descriptor within the system			
<ul><li>General description of the IO</li><li>Number of files</li></ul>	descriptor			
□ For each file:				
<ul><li>Name of the file as read b</li><li>Description</li></ul>	by the model			
SR-FUN-0190/1.0	Т	FUN-170		
Upon the model addition, OpenS	F shall store in the database the information associated to the	e model.		
SR-FUN-0200/1.0	Т	FUN-170		
OpenSF shall fail to create a mod or the consistency checks for the	lel if any of the mandatory fields for the model have not been model addition fail.	n specified		
SR-FUN-0210/1.0	Т	FUN-170		
OpenSF shall fail to create a mod	del if the identifier is not unique in the system.			
SR-FUN-0220/1.0	Т	FUN-170		
OpenSF shall provide a function				
<i>NOTE: This is understood as the output characteristics.</i>	modification of parameters, but not its source code and / or	input and		



<u>3.2</u>

SR-FUN-0230/1.0	Т	FUN-170
In the model modification,	OpenSF shall pr	ovide the list of models available in the system.
SR-FUN-0240/1.0	Т	FUN-170
In the model modification, model.	OpenSF shall ac	ccept as input only the description and/or author fields of the
SR-FUN-0250/1.0	Т	FUN-170
Upon the model modification model.	ion, OpenSF shal	l update in the database the information associated to the
SR-FUN-0260/1.0	Т	FUN-170/FUN-100/FUN-190/FUN-290 /CON-020
OpenSF shall provide a fur	nction to add a ne	ew version of an existing model.
SR-FUN-0270/1.0	Т	FUN-170/FUN-100/FUN-190/FUN-290 /CON-020
In the model version addition	ion, OpenSF shal	l provide the list of models available in the system.
SR-FUN-0280/1.0	Т	FUN-170/FUN-100/FUN-190/FUN-290 /CON-020
In the model version addition Model version	ion, OpenSF shal	l accept as input:
Description		
□ Author		
Source code		
Binary code		
SR-FUN-0290/1.0	Т	FUN-170/FUN-100/FUN-190/FUN-290 /CON-020
Upon the model version ad model.	ldition, OpenSF	shall update in the database the information associated to the
SR-FUN-0300/1.0	Т	FUN-170/FUN-100/FUN-190/FUN-290 /CON-020
OpenSF shall fail to add a system.	new version of a	model if the identifier/version couple is not unique in the
SR-FUN-0310/1.0	Т	FUN-170

OpenSF shall provide a function to delete models.

		Code	:	OPENSF-DMS-SRD-001
deimos	OPENSF	Issue	:	<u>3.2</u>
S P A C E	System Requirements Document	Date	:	<u>15/01/2014</u>
		Page	:	46 of 88

SR-FUN-0320/1.0	Т	FUN-170
OpenSF shall accept as input	for the model de	eletion the model identifier and version.
SR-FUN-0330/1.0	Т	FUN-170
model from the database. Th	is includes the sin	on, OpenSF shall remove all the data belonging to the nulations and sessions where the deleted model is results produced by previous runs, as well as the IO
4.2.2.1. Stage Manageme	<u>nt</u>	
SR-FUN-0340/1.0	Т	FUN-170/CON-140
OpenSF shall provide access t	to the stages contained	ained in the system.
SR-FUN-0350/1.0	Т	FUN-170/CON-140
OpenSF shall provide a functi	on to create a new	v stage.
SR-FUN-0360/1.0	Т	FUN-170/CON-140
OpenSF shall accept as input a Stage identifier	for the stage crea	tion:
Description		
□ Stage position within the s	imulation execut	ion.
SR-FUN-0370/1.0	Т	FUN-170/CON-140
OpenSF shall fail to add a new system.	v version of a mo	del if the identifier/version couple is not unique in the
SR-FUN-0380/1.0	Т	FUN-170/CON-140
Upon the stage creation, Open associated to the new stage.	ISF shall create a	new entry in the database with the information
SR-FUN-0390/1.0	Т	FUN-170/CON-140
OpenSF shall provide a mecha	anism to edit a st	age. The edition capabilities are:
□ Change the description of	the stage.	
□ Change the position of the	stage within the	simulation execution.

		Code	:	OPENSF-DMS-SRD-001
deimos	OPENSF	Issue	:	<u>3.2</u>
	System Requirements Document	Date	:	<u>15/01/2014</u>
		Page	:	47 of 88

SR-FUN-0400/1.0	Т	FUN-170/CON-140		
Upon the stage edition, OpenSF s	shall update in the database the informatic	on associated to the model.		
SR-FUN-0410/1.0	Т	FUN-170/CON-140		
OpenSF shall provide a function	to delete a stage from the system.			
SR-FUN-0420/1.0	Т	FUN-170/CON-140		
For consistency reasons, upon a stage deletion or a change of position within the simulation execution OpenSF shall remove all the data belonging to the stage from the database. This includes the models where the stage is participating, and consequently the simulations, sessions and results produced by previous runs.				
4.2.3. Simulation mana	igement			
SR-FUN-0430/1.0	Т	FUN-110		
OpenSF shall provide access to the	he simulations contained in the system.			
SR-FUN-0440/1.0	Т	FUN-110		
OpenSF shall provide a function	to create a new simulation.			
SR-FUN-0450/1.0	Т	FUN-110		
OpenSF shall accept as input for				
Simulation identifier				
Description				
□ Author				
List of models participating in	n the simulation			
SR-FUN-0460/1.0	Т	FUN-110		
can be connected to the most imm	nulation creation, OpenSF shall present th nediate predecessor model in the simulation	on. This shall be done		

can be connected to the most immediate predecessor model in the simulation. This shall be done according to the defined Input descriptor of the model. In case of being the first model in the simulation, all models shall be presented.

SR-FUN-0470/1.0	Т	FUN-110
OpenSF shall be able to define the	starting and ending stage o	f the simulation. Starting and ending stage

		Code	:	OPENSF-DMS-SRD-001
de imos	OPENSF	Issue	:	<u>3.2</u>
	System Requirements Document	Date	:	<u>15/01/2014</u>
3 FACE		Page	:	48 of 88

can be equal (e.g., testing of only one model)

SR-FUN-0480/1.0	Т	FUN-110
OpenSF shall present the target mo	dels to take part in the simulation in the order they were se	elected.
SR-FUN-0490/1.0	Т	FUN-110
Upon the simulation creation, open simulation.	SF shall store in the database the information associated to	o the
SR-FUN-0500/1.0	Т	FUN-110
OpenSF shall fail to create a simula	tion if the identifier is not unique in the system.	
SR-FUN-0510/1.0	Т	FUN-110
OpenSF shall fail to create a simula specified or the consistency checks	tion if any of the mandatory fields for the simulation have <sup>1</sup> for the simulation creation fail.	not been
SR-FUN-0520/1.0	Т	FUN-110
OpenSF shall provide a function to	modify simulations.	
SR-FUN-0530/1.0	Т	FUN-110
In the simulation modification, open Description	nSF shall accept as input:	
□ Author		
SR-FUN-0540/1.0	Т	FUN-110
In the simulation modification, Ope it can be modified by the user, with	enSF shall present the information associated to a simulation the exception of the identifier.	on so that
SR-FUN-0550/1.0	Т	FUN-110
Upon the simulation modification, of the simulation.	OpenSF shall update in the database the information assoc	iated to
SR-FUN-0560/1.0	Т	FUN-110

<sup>&</sup>lt;sup>1</sup> Consistency checks referring to the expected inputs by a model are the only responsibility of OpenSF. It is up to the error handling within the model to evaluate consistency among the functions that belong to a model.

deimos	<b>OPENSF</b> System Requirements Document	Code Issue Date Page	::	OPENSF-DMS-SRD-001 <u>3.2</u> <u>15/01/2014</u> 49 of 88

OpenSF shall provide a function to delete simulations.

# SR-FUN-0570/1.0 T FUN-110 OpenSF shall accept as input for the simulation deletion the simulation identifier. FUN-110 SR-FUN-0580/1.0 T FUN-110 For consistency reasons, upon a simulation deletion, OpenSF shall remove all the data belonging to the simulation from the database. This refers to all sessions that contain the simulation and the results produced by previous runs of the simulation. FUN-110 4.2.4. Session Management FUN-110/FUN-210 SR-FUN-0590/1.0 T FUN-110/FUN-210 OpenSF shall provide access to the sistions contained in the system. FUN-110/FUN-210

SR-FUN-0600/1.0TFUN-110/FUN-210OpenSF shall provide a function to create a new session.FUN-110/FUN-210

SR-FUN-0610/1.0	Т	FUN-030/FUN-090/FUN-110/FUN-210

OpenSF shall accept as input for the simulation creation:

- □ Session identifier
- Description
- □ Author
- □ List of simulations.
- List of corresponding model configuration files used by each model
- Global parameter file, common to all models in a simulation chain.
- □ List of input files (in case of models with IO descriptors different from DEFAULT).

# SR-FUN-0620/1.0TFUN-110/FUN-180/FUN-210For the simulation selection in the session creation, OpenSF shall present the list of available

simulation selection in the session creation, OpenSF shall present the list of available simulations within the system. OpenSF shall provide a function to add and remove simulations from a session.

### SR-FUN-0630/1.0

Т

FUN-110/FUN-210

Upon the session creation, OpenSF shall store in the database the information associated to the session.

deimos
SPACE

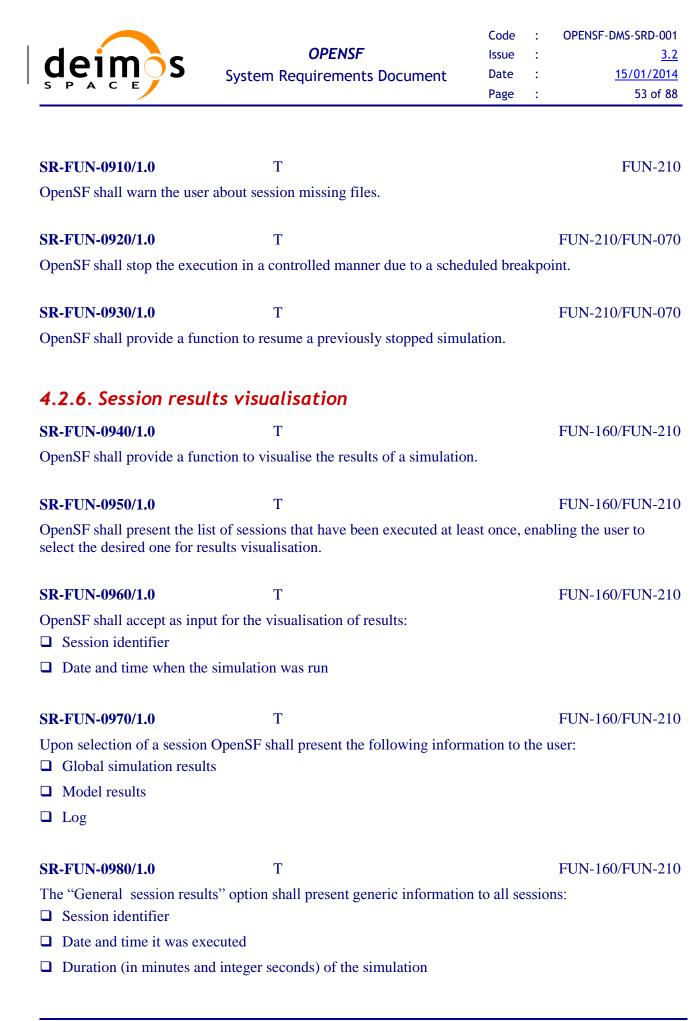
SR-FUN-0640/1.0	Т	FUN-110/FUN-210
Upon the session creation, OpenSF simulation for the batch execution.	-	directory the shell script associated to the
SR-FUN-0650/1.0	Т	FUN-110/FUN-210
OpenSF shall fail to create a session	on if the identifier is not u	nique in the system.
SR-FUN-0660/1.0	Т	FUN-110/FUN-210
OpenSF shall fail to create a session specified.	on if any of the mandatory	v fields for the session have not been
SR-FUN-0670/1.0	Т	FUN-110/FUN-210
OpenSF shall provide a function to	o modify sessions.	
SR-FUN-0680/1.0	Т	FUN-030/FUN-110/FUN-210/CON-010
In the session modification, OpenS <ul> <li>Description</li> </ul>	SF shall accept as input:	
Author		
<ul> <li>List of simulations.</li> <li>List of corresponding model of</li> </ul>	onfiguration files used by	aach madal
<ul> <li>List of corresponding model co</li> <li>Global parameter file, common</li> </ul>		
<ul> <li>List of input files.</li> </ul>		
List of output files.		
SR-FUN-0690/1.0	Т	FUN-110/FUN-210
In the session modification, openS be modified by the user, with the e	*	nation associated to a session so that it can
SR-FUN-0700/1.0	Т	FUN-110/FUN-210
In the session modification, openS one with a different identifier enter	-	ality to save the modified session as a new
SR-FUN-0710/1.0	Т	FUN-110/FUN-170/FUN-210
OpenSF shall present values of the being modified.	e model parameters (globa	al and local) involved in the session that is



SR-FUN-0720/1.0	Т	FUN-110/FUN-210
Upon the session modification, simulation.	OpenSF shall update in the database the inform	nation associated to the
SR-FUN-0730/1.0	Т	FUN-110/FUN-210
OpenSF shall provide a function	to delete sessions.	
SR-FUN-0740/1.0	Т	FUN-110/FUN-210
OpenSF shall accept as input for	the session deletion the session identifier.	
	_	
SR-FUN-0750/1.0	Т	FUN-110/FUN-210
	session deletion, OpenSF shall remove all the refers to all the results produced by previous re-	6 6
SR-FUN-0760/1.0	Т	FUN-130/FUN-210
In the session creation and modi third party viewers.	fication openSF shall provide a function to sch	nedule the execution of
<b>SR-FUN-0770/1.0</b> OpenSF shall provide a mechan	T ism to schedule breakpoints during the session	FUN-070/FUN-210 execution.
4.2.4.1. <u>Model Parameters</u>	Management	
SR-FUN-0780/1.0	Т	FUN-170/CON-060
OpenSF shall provide a function	to edit the model parameters.	
SR-FUN-0790/1.0	Т	FUN-170/CON-050
Upon model parameter edition,	OpenSF shall perform a consistency and out-o	f range checking.
SR-FUN-0800/1.0	Т	FUN-170/CON-050
OpenSF shall present a warning	message if the out-of range checking fails.	
SR-FUN-0810/1.0	Т	FUN-170/CON-050
	to enter a parameter if the consistency checkin	
1	1 · · · · · · · · · · · · · · · · · · ·	<i>u</i>



SR-FUN-0820/1.0	Т	FUN-050/CON-060
OpenSF shall provide a function	n to iterate mode	parameters in order to support Monte Carlo analysis.
SR-FUN-0830/1.0	Т	FUN-050/CON-060
Monte Carlo analysis of the res		rations of the model parameters in order to perform a
4.2.5. Session executi	on	
SR-FUN-0840/1.0	Т	FUN-210
OpenSF shall provide a function	n to run a session	
	_	
SR-FUN-0850/1.0	Т	FUN-210
OpenSF shall present the list of	sessions, enablir	ig the user to select the desired ones for execution.
SR-FUN-0860/1.0	Т	FUN-210
OpenSF shall accept as input fo		cution:
Session identifier (mandator	(y)	
Author (optional)		
Textual description, detailin	ig the purpose of	the simulation (optional)
SR-FUN-0870/1.4	R	FUN-210
the simulation for the batch exe		e in a temporal directory the shell script associated to
SR-FUN-0880/1.0	Т	FUN-210
		e user about the simulation execution.
Opensit's shart display log messa	iges morning u	e user about the simulation execution.
SR-FUN-0890/1.0	Т	FUN-210
OpenSF shall provide a function	n to abort a runni	ng simulation.
SR-FUN-0900/1.0	Т	FUN-210
OpenSF shall check the presence global configuration file.	ce in the file syste	em of session input files, model configuration files and





**OPENSF** 

Code

Issue

•

:

**OPENSF-DMS-SRD-001** 

3.2

	Code	:	OPENSF-DMS-SRD-001
OPENSF	Issue	:	<u>3.2</u>
System Requirements Document	Date	:	<u>15/01/2014</u>
S P A C E	Page	:	55 of 88
		OPENSFIssueSystem Requirements DocumentDate	OPENSFIssue:System Requirements DocumentDate:

SR-FUN-1070/1.0	Т	[SOW] §3.2
New (non-registered) users shall	ll be able to requ	est to be registered into the openSF web site.
SR-FUN-1080/1.0	Т	[SOW] §3.2
Requests from non-registered u ESA user (configurable).	sers shall be sen	to the openSF team at DEIMOS and to a dedicated
NOTE: Upon acceptance of the requ	uest, ESA shall info	rm DEIMOS to proceed with the user registration.
SR-FUN-1090/1.0	Т	[SOW] §3.2

New registered users shall be informed via e-mail that they have been authorised to access the openSF A dedicated ESA user (configurable) shall receive requests from non-registered users. NOTE: Upon acceptance of the request, ESA shall communicate with DEIMOS to proceed with the user registration.

# 4.2.8. Multiple repository capability

### SR-FUN-1100/2.0

openSF shall allow the possibility to define one or more processing chains within the same openSF instance.

This change implies the development of a simple database manager that handles the different simulation scenarios for every mission. The database shall therefore handle more than one processing chain allowing users to switch between missions at the openSF startup or when it is demanded

SR-FUN-1110/2.0

openSF shall distinguish each processing chain by a unique identifier.

# 4.2.9. Parameter editor

### SR-FUN-1120/2.0

The parameter editor shall allow managing parameter files whose structure is defined using models. These models shall allow to define:

- Conditional expressions linking a parameter attribute with another parameter attribute.
- Links towards other parameters files with their associated models. These models shall include for each parameter:
  - Identification (understandable name), •
  - Type (chain of characters, Boolean, list of values, short integer, real, character, etc), •
  - Dimension.
  - Default value (optional), •

[MR01]/CON-030/CON-040

[MR01]

[MR01]

Т

Т

Т

SR-FUN-1140/2.0	Т	[MR01]/CON-030/CON-040
value, validity range, see	requirement above). For each aracteristics (e.g. compliance	ics (identification, type, dimension, default input value, the editor shall perform validity of the input value with the parameter type;
SR-FUN-1150/2.0	Т	[MR01]
		ontained within a simulation configuration file eter with other parameters inside it).
SR-FUN-1160/2.0	Т	[MR01]
The parameter editor shall for	ollow dynamically the structur	e defined in the model, for example:
<ul> <li>If the user changes the n number of sets of parameters</li> </ul>		the editor shall generate the appropriate
□ If the user changes the co corresponding set of para		f parameters, the editor shall generate the
SR-FUN-1170/2.0	Т	[MR01]
The parameter editor shall p and modification, search, rep		s sequential and guided edition for creation
SR-FUN-1180/2.2	Т	[MR02].2
The parameter editor shall b	e integrated within openSF.	
SR-FUN-1190/2.2	Т	[MR02].2
The parameter editor shall b	e invoked by clicking a dedica	ated button, part of openSF GUI.

### Т SR-FUN-1130/2.0 [MR01]/CON-030/CON-040

The parameter editor shall allow guiding and controlling the user's input during the creation and the modification of parameters files to avoid the production of inconsistent files.

<b>SR-FUN-1200/2.2</b> T [MR0	2].1
-------------------------------	------



Minimum and maximum range (optional),

Commentary or help text (optional)

eim

•

•



OpenSF shall allow to associate perturbation functions to model configuration parameters enabling multiple runs for that model during a simulation execution.

### SR-FUN-1210/2.2

[MR02] .1

Upon the selection of the parameter to be perturbed OpenSF shall present a window containing the following information to fully define the error to be introduced to the parameter:

- Perturbation function/type
- □ Perturbation parameters, depending on the selected perturbation type

Т

□ Number of shots, this is, the number of times the model is to be run.

### SR-FUN-1220/2.2

Т

[MR02] .1

The perturbation functions applicable to parameters shall be:

- **D**eterministic functions
- □ Sampling functions: linear, polynomial and spline sampling
- □ Non-deterministic functions:
  - Beta Distribution
  - Gamma Distribution
  - Exponential Distribution
  - Normal Distribution
  - Uniform Distribution
  - Poisson Distribution
  - Truncated Gaussian Distribution
  - Uniform Discrete Distribution
  - Distribution with custom Probability Density Function

Т

### □ Basic mathematical operations

### SR-FUN-1230/2.2

OpenSF shall present as output one of the following options (previously selected by the user) upon the addition of a perturbation to a model or set of models:

- One simulation including as many executions of the perturbed models as indicated by the number of shorts for each one.
- □ The number of simulation executions equal to the number of shots defined within the model perturbation.

[MR02].1



### 4.2.11. Tool extension management Т SR-FUN-1240/2.2 [MR02].3 OpenSF shall allow to associate more than one file extension to a single tool. 4.2.12. Output files check SR-FUN-1250/2.2 Т [MR02].4 OpenSF shall check at simulation time that models write the output files at the specified locations. SR-FUN-1260/2.2 Т [MR02].4 In case files are not generated at the specified location, openSF shall raise a Warning log message in the Session Execution window indicating such circumstance. 4.2.13. Extended log capabilities SR-FUN-1270/2.2 Т [MR02].5 OpenSF shall capture errors generated by MATLAB (i.e. out of memory) in terms of log messages. SR-FUN-1280/2.2 Т [MR02].11 OpenSF shall store the log messages per model. SR-FUN-1290/2.2 Т [MR02].6 OpenSF shall log the execution time of all models participating in a running session. SR-FUN-1300/2.2 Т [MR02].7 The date and time format of log messages shall be YYYY-MM-DD HH:mm:SS:sss. Т SR-FUN-1310/2.2 [MR02].8 The date and time format of log session name shall be YYYY-MM-DD HH:mm:SS:sss. Т SR-FUN-1320/2.2 [MR02].10 OpenSF shall include a log function in the C OSFI library that displays log messages including variable fields. SR-FUN-1330/2.2 Т [MR02].12

© DEIMOS Space S.L.U., 2013



OpenSF shall allow users to maximise the log window for a better comprehension of the messages.

SR-FUN-1340/2.2 [MR02].14 OpenSF shall capture the exception messages that lead to the termination of the model executable and shall present them in the log.

SR-FUN-1345/3.0 Т [CR1].2

OpenSF shall output the log into a file in the session's output directory.

Т

# 4.2.14. Shortcuts activation

SR-FUN-1350/2.2 Т [MR02].15 OpenSF shall provide the means to carry out the most representative operations through the activation of keyboard shortcuts:

System Menu

- Ctrl+T: Tools •
- Ctrl+O: Configuration •
- Ctrl+P: Parameter Editor •
- Ctrl+H: Help •
- Ctrl+A: About openSF
- Ctrl+X: Exit openSF

**Repository menu** 

- Ctrl+D: Descriptors •
- Ctrl+G: Stages •
- Ctrl+M: Models •
- Ctrl+I: Simulations •
- Ctrl+S: Sessions •
- **Executions** menu
  - Ctrl+R: Executions Results
  - Ctrl+L: Logs

# 4.2.15. Backup capability

SR-FUN-1360/2.2

Т

[MR02].9

OpenSF shall provide the means to perform a backup of the whole openSF data repository.



SR-FUN-1370/2.2	Т	[MR02].9
The outcome of the backup operation shall be a SQL script ready to be executed in any openSF		
instance.		

# 4.2.16. Import/Export capability

SR-FUN-1380/2.2	Т	[MR02].9
OpenSF shall include import and exp	port capabilities related to sessions.	
SR-FUN-1390/2.2	Т	[MR02].9
OpenSF shall provide a function to e	export a session.	
SR-FUN-1400/2.2	Т	[MR02].9
The input data needed to perform an	export is the identifier of the session.	
SR-FUN-1410/2.2	Т	[MR02].9
The output of an export operation is an SQL script including all elements of the session and a zip files with the data files needed for its execution.		
SR-FUN-1420/2.2	Т	[MR02].9
OpenSF shall provide a function to i	mport a session.	
SR-FUN-1430/2.2	Т	[MR02].9
The input data needed to perform an import are the SQL file and the compresses file produced from the export capability.		
SR-FUN-1440/2.2	Т	[MR02].9

The output of an import operation is the creation of a new session with the data included in the SQL script, and, in case of an executed session, the creation of a zip file including all IO files.

deimòs
SPACE

SR-FUN-1450/3.0

	Code	:	OPENSF-DMS-SRD-001
OPENSF	Issue	:	<u>3.2</u>
System Requirements Document	Date	:	<u>15/01/2014</u>
	Page	:	61 of 88

# 4.2.17. Parallelization

OpenSF shall parallelize th that comprise a simulation		tions by parallelizing the execution of the models
SR-FUN-1460/3.0	Т	[CR1].1
When associating perturbation functions to model configuration parameters (enabling multiple runs for a given model during a simulation execution) openSF shall allow the parallelization of model execution shots.		
SR-FUN-1470/3.0	Т	[CR1].1
When associating perturbation functions to model configuration parameters (enabling multiple runs for a given model during a simulation execution) openSF shall ask the user if parallelization of model execution shots should be performed.		
4.2.18. Flexible Ses	sion Manageme	nt
SR-FUN-1480/3.0	Т	[CR1].3
OpenSF shall allow the use previously executed session		in of a given simulation chain based on a

Т

SR-FUN-1490/3.0	Т		[CR1].4
-----------------	---	--	---------

OpenSF shall allow the user to select a model version before launching a session execution.

SR-FUN-1500/3.0	Т	[CR1].5
OpenSF shall allow the user to sele shall be deleted.	ect if the intermediate data generated during a sessio	n execution
SR-FUN-1510/3.0	Т	[CR1].5
In case the removal of intermediate constituted by the last models output	e data has been selected, the output of the session sh ut files.	all be
SR-FUN-1520/3.0	Т	[CR1].7
OpenSF shall allow the user to byp	ass or switch-off a model during a session execution	n.

**SR-FUN-1530/3.0** T [CR1].9

[CR1].1



OpenSF shall allow the user to select a given point (identified by a model) in a simulation chain from where to re-execute a previously executed session.

# 4.2.19. Model Export/Import capability

SR-FUN-1540/3.0	Т	[CR1].10
OpenSF shall include import and exsession.	xport capabilities related to models relative to a particu	lar
SR-FUN-1550/3.0	Т	[CR1].10
OpenSF shall provide a function to	export a model from a session.	
SR-FUN-1560/3.0	Т	[CR1].10
The input data needed to perform a identifier where the model has been	n export of a model is the identifier of the model and the run.	he session
SR-FUN-1570/3.0	Т	[CR1].10
The output of a model export opera model execution.	tion is a compressed file with the data files needed for	the
SR-FUN-1580/3.0	Т	[CR1].10
OpenSF shall provide a function to	import a model as part of the definition of a given sess	sion.
SR-FUN-1590/3.0	Т	[CR1].10
The input data needed to perform a export capability.	model import are compressed file produced from the r	nodel
SR-FUN-1600/3.0	Т	[CR1].10
openSF shall check that the import	of the model and data ensures the integrity of the sessi	on.
SR-FUN-1610/3.0	Т	[CR1].10
The result of a model import operation is the update of the data files supporting a model execution into an existing session containing the model.		

# 4.2.20. Copying openSF elements

SR-FUN-1620/3.0	Т	[CR1].8



OpenSF shall provide an operation to copy openSF element definitions through the HMI.

SR-FUN-1630/3.0 T [CR1].8 openSF shall allow to copy the following elements: IO descriptors, tools, models, simulations and sessions.

# 4.2.21. Defining openSF elements externally

SR-FUN-1640/3.0	Т	[CR1].11
OpenSF shall allow the definition of	elements externally to the application by means of a f	ïle.
SR-FUN-1650/3.0	Т	[CR1].11
The file containing openSF elements	definitions shall be an XML file.	
SR-FUN-1660/3.0	Т	[CR1].11
openSF shall provide an operation for	or importing openSF element definitions from file.	
SR-FUN-1670/3.0	Т	[CR1].11

The openSF elements that can be defined externally to the application are: IO descriptors, tools, stages, models, simulations, sessions and parameter perturbations.

# 4.2.22. Error Generation capabilities

SR-FUN-1680/3.0	Т	[CR1].6
O OF 1 11 1 1 1		

OpenSF shall include error generation functions in the C++ OSFEG library.

**SR-FUN-1690/3.0** T [CR1].6

OpenSF shall include the following deterministic error generation functions in the OSFEG library: affine, bias, linear, parabolic, polynomial, step, sinusoidal and tangent.

SR-FUN-1700/3.0T[CR1].6OpenSF shall include the following sampling functions in the OSFEG library: linear sampling,<br/>polynomial sampling and spline sampling.[CR1].6

SR-FUN-1710/3.0	Т	[CR1].6

OpenSF shall include the following non-deterministic error generation functions in the OSFEG

		Code	:	OPENSF-DMS-SRD-001
deimos	OPENSF	Issue	:	<u>3.2</u>
	System Requirements Document	Date	:	<u>15/01/2014</u>
SPACE		Page	:	64 of 88

library: beta distribution, gamma distribution, exponential distribution, normal distribution, uniform distribution, Poisson distribution, truncated Gaussian distribution, uniform discrete distribution and Distribution with custom Probability Density Function.

SR-FUN-1720/3.0	Т	[CR1].6
	g binary and composite operations in the OSFEG library on, Division, Exponentiation and Root.	:
SR-FUN-1730/3.0	Т	[CR1].6
OpenSF error generation functions	in the OSFEG library shall be configured through an X	ML file.

# 4.3. Interface Requirements

SR-INT-0010/1.0	Т	INT-010

The interfaces between the different OpenSF models shall be developed according to openSF ICD

SR-INT-0020/1.0	Т	FUN-080/INT-030/INT-040
A model shall interface w	vith OpenSF through input, c	output and configuration XML and XSD files.

SR-INT-0030/1.0 Т **FUN-080** 

During simulation execution, the communication between OpenSF and a model shall be done through log messages in the standard output stream (normal output destination of a program).

# 4.4. Operational Requirements

SR-OPE-0010/1.0	Т	None
OpenSF shall provide a Human-	Machine Interface (HMI) including all functionality.	
SR-OPE-0020/1.0	Т	FUN-060
OpenSF shall allow the execution	on of a simulation in two modes:	
□ Interactively, through the use	e of the HMI	
□ In batch mode, by means of	executing a shell script command.	
SR-OPE-0030/1.0	Т	FUN-060
For running a simulation in bate	h mode, the user shall execute the corresponding script.	

g ł g ւլ

		Code	:	OPENSF-DMS-SRD-001
deimos	OPENSF	Issue	:	<u>3.2</u>
	System Requirements Document	Date	:	<u>15/01/2014</u>
SPACE		Page	:	65 of 88
S P A C E	System Requirements Document		:	

SR-OPE-0040/1.0	Т	FUN-060
	script shall have the following usage format:	
opensf -x "sessionId", where ses		
the session identifier is stored in the	OpenSF database.	
SR-OPE-0050/1.0	Т	FUN-050
It shall be possible to indicate the main A given input parameter that variables.	umber of times the simulation shall be run according to ein ries from one execution to another	ther:
□ A list of input files.		
SR-OPE-0060/1.0	Т	[MR02].13
It shall be possible to close the oper	SF GUI without killing running simulations.	
SR-OPE-0070/1.0	Т	[MR02].13
When closing the GUI when a simu window to cancel or continue with t	lation is running, openSF shall warn the user presenting a	a dialogue
window to cancer of continue with	ne action.	
4.5. Resources Requir	ements	
-		
SR-RES-0020/1.0	Т	None
OpenSF shall provide a Human-Ma Swing library.	chine Interface (HMI) including all functionality based of	n the Java
SR-RES-0030/1.0	Т	None
OpenSF data repository shall be bas	ed on MySQL.	
SR-RES-0040/1.0	Т	CON-100
OpenSF shall accept models writter	in F90, C and C++.	

SR-RES-0050/2.0	Т	CON-110
OpenSF shall accept models written	in F77, Matlab and IDL.	



# 4.6. Design and Implementation Constraints

SR-IMP-0010/1.0	R	None
OpenSF development process shall	be based on [DDVP].	
SR-IMP-0020/1.0	R	None
The OpenSF requirement analysis s		
SR-IMP-0030/1.0	R	None
The OpenSF design shall be perform	ned using UML	
SR-IMP-0040/1.0	R	None
OpenSF shall employ a CASE tool	for the OpenSF requirement analysis and design.	
SR-IMP-0040/1.0	Т	CON-090
OpenSF shall support the following		
Linux on SUSE / OpenSUSE 11	.1	
SR-IMP-0040/1.0	R	CON-160
OpenSF additional libraries shall be	e compiled with the latest version of gcc 4.3.4.	
SR-IMP-0050/1.0	Ι	None
The HMI shall be built using the us		None
The finn shan be built using the us	ing the Java Swing technology.	
SR-IMP-0060/1.0	Ι	None
OpenSF shall make use of standard RDBMS.	(JDBC) Java programming language for the interaction	with
SR-IMP-0070/1.0	R	CON-080
OpenSF shall run on both single and		
openor shan ran on oom single un	a manifi seesser muennes	
SR-IMP-0080/1.0	R	CON-150
OpenSF shall support Intel hardwar	e architecture.	
SR-IMP-0090/1.0	Ι	CON-130

© DEIMOS Space S.L.U., 2013



The OpenSF infrastructure source code shall have a common header template describing terms of use, license and versioning.

SR-IMP-0100/1.0ICON-070OpenSF shall not hard-code any simulation parameter

# 4.7. Security and Privacy Requirements

SR-SEC-0010/1.0R, TNoneOpenSF shall be designed so that operations to modify or delete data require confirmation of the user.

SR-SEC-0020/1.0	R	None
-----------------	---	------

OpenSF shall support only one type of user, with full access to the system.

# 4.8. Maintainability Requirements

SR-MAI-0010/3.0	R	None
The textual description of the follow: provided:	ing manual procedures for the OpenSF maintenance shall be	
Backup/restore		

Data management

- □ Software maintenance
- $\Box \quad \text{Migration to v3 procedure.}$

# 4.9. Safety Requirements

SR-SAF-0010/1.0	R	None
OpenSF shall be designed in such a data in the database.	way that any application crash shall not cause to have corrup	ted

R

### SR-SAF-0080/1.0

OpenSF shall be thread safe.

**CON-120** 

# 4.10. Software Configuration and Delivery Requirements

### SR-CON-0010/1.0

None

The configuration aspects applicable for the project shall be defined in the Software Configuration Management Plan.

# 4.11. Adaptation and Installation Requirements

R

SR-INS-0010/1.0TFUN-200/CON-090OpenSF shall provide an automatic procedure to install the simulator for each supported platforms. The<br/>supported platforms are:

□ Linux on SUSE / OpenSUSE 11.1

# 4.12. Verification, Validation and Acceptance Requirements

SR-VVA-0010/1.0	Т	None	
OpenSF shall use an efficient rang purposes.	e of representative scenes with appropriate data files for testing	g	
SR-VVA-0040/1.0	Т	None	
Verification at the model-level shall be intended to test one single model.			
SR-VVA-0080/1.0	R	None	

OpenSF shall be formally accepted on the target platform at ESTEC.



# **5. TRACEABILITY MATRICES**

# 5.1. Direct Traceability

This matrix maps the traceability from the User Requirements described in [SOW] to the System Requirements (SR). The table also collects the SR that are not a direct result from user requirements including an explanation in the Comment column.

RB identifier	SR identifier	Comment
FUN-010	SR-FUN-0010/1.0	
FUN-020		
FUN-030	SR-FUN-0010/1.0	
FUN-030	SR-FUN-0610/1.0	
FUN-030	SR-FUN-0680/1.0	
FUN-040	SR-FUN-0010/1.0	
FUN-040	SR-FUN-0030/1.0	
FUN-040	SR-FUN-0990/1.0	
FUN-050	SR-FUN-0820/1.0	
FUN-050	SR-FUN-0830/1.0	
FUN-060	SR-OPE-0020/1.0	
FUN-060	SR-OPE-0030/1.0	
FUN-060	SR-OPE-0040/1.0	
FUN-070	SR-FUN-0020/1.0	
FUN-070	SR-FUN-0770/1.0	
FUN-070	SR-FUN-0920/1.0	
FUN-070	SR-FUN-0930/1.0	
FUN-080	SR-INT-0020/1.0	
FUN-080	SR-INT-0030/1.0	
FUN-090	SR-FUN-0610/1.0	
FUN-100	SR-FUN-0260/1.0	
FUN-100	SR-FUN-0270/1.0	
FUN-100	SR-FUN-0280/1.0	
FUN-100	SR-FUN-0290/1.0	
FUN-100	SR-FUN-0300/1.0	
FUN-110	SR-FUN-0010/1.0	



RB identifier	SR identifier	Comment
FUN-110	SR-FUN-0430/1.0	
FUN-110	SR-FUN-0440/1.0	
FUN-110	SR-FUN-0450/1.0	
FUN-110	SR-FUN-0460/1.0	
FUN-110	SR-FUN-0470/1.0	
FUN-110	SR-FUN-0480/1.0	
FUN-110	SR-FUN-0490/1.0	
FUN-110	SR-FUN-0500/1.0	
FUN-110	SR-FUN-0510/1.0	
FUN-110	SR-FUN-0520/1.0	
FUN-110	SR-FUN-0530/1.0	
FUN-110	SR-FUN-0540/1.0	
FUN-110	SR-FUN-0550/1.0	
FUN-110	SR-FUN-0560/1.0	
FUN-110	SR-FUN-0570/1.0	
FUN-110	SR-FUN-0580/1.0	
FUN-110	SR-FUN-0590/1.0	
FUN-110	SR-FUN-0600/1.0	
FUN-110	SR-FUN-0610/1.0	
FUN-110	SR-FUN-0620/1.0	
FUN-110	SR-FUN-0630/1.0	
FUN-110	SR-FUN-0640/1.0	
FUN-110	SR-FUN-0650/1.0	
FUN-110	SR-FUN-0660/1.0	
FUN-110	SR-FUN-0670/1.0	
FUN-110	SR-FUN-0680/1.0	
FUN-110	SR-FUN-0690/1.0	
FUN-110	SR-FUN-0700/1.0	
FUN-110	SR-FUN-0710/1.0	
FUN-110	SR-FUN-0720/1.0	
FUN-110	SR-FUN-0730/1.0	
FUN-110	SR-FUN-0740/1.0	
FUN-110	SR-FUN-0750/1.0	



RB identifier	SR identifier	Comment
FUN-120	SR-FUN-1010/1.0	
FUN-120	SR-FUN-1020/1.0	
FUN-130	SR-FUN-0030/1.0	
FUN-130	SR-FUN-0760/1.0	
FUN-130	SR-FUN-0990/1.0	
FUN-130	SR-FUN-1000/1.0	
FUN-140	SR-FUN-1000/1.0	
FUN-150	SR-FUN-0030/1.0	
FUN-150	SR-FUN-0990/1.0	
FUN-160	SR-FUN-0030/1.0	
FUN-160	SR-FUN-0940/1.0	
FUN-160	SR-FUN-0950/1.0	
FUN-160	SR-FUN-0960/1.0	
FUN-160	SR-FUN-0970/1.0	
FUN-160	SR-FUN-0980/1.0	
FUN-170	SR-FUN-0060/1.0	
	SR-FUN-0070/1.0	
	SR-FUN-0080/1.0	
	SR-FUN-0090/1.0	
	SR-FUN-0130/1.0	
	SR-FUN-0140/1.0	
	SR-FUN-0150/1.0	
	SR-FUN-0160/1.0	
	SR-FUN-0170/1.0	
	SR-FUN-0180/1.0	
	SR-FUN-0190/1.0	
	SR-FUN-0200/1.0	
	SR-FUN-0210/1.0	
	SR-FUN-0220/1.0	
	SR-FUN-0230/1.0	
	SR-FUN-0240/1.0	
	SR-FUN-0250/1.0	
	SR-FUN-0260/1.0	



Code	:	OPENSF-DMS-SRD-001
Issue	:	<u>3.2</u>
Date	:	<u>15/01/2014</u>
Page	:	72 of 88

RB identifier	SR identifier	Comment
	SR-FUN-0270/1.0	
	SR-FUN-0280/1.0	
	SR-FUN-0290/1.0	
	SR-FUN-0300/1.0	
	SR-FUN-0310/1.0	
	SR-FUN-0320/1.0	
	SR-FUN-0330/1.0	
	SR-FUN-0340/1.0	
	SR-FUN-0350/1.0	
	SR-FUN-0360/1.0	
	SR-FUN-0370/1.0	
	SR-FUN-0380/1.0	
	SR-FUN-0390/1.0	
	SR-FUN-0400/1.0	
	SR-FUN-0410/1.0	
	SR-FUN-0420/1.0	
	SR-FUN-0710/1.0	
	SR-FUN-0780/1.0	
	SR-FUN-0790/1.0	
	SR-FUN-0800/1.0	
	SR-FUN-0810/1.0	
FUN-180	SR-FUN-0620/1.0	
FUN-190	SR-FUN-0260/1.0	
	SR-FUN-0270/1.0	
	SR-FUN-0280/1.0	
	SR-FUN-0290/1.0	
	SR-FUN-0300/1.0	
FUN-200	SR-INS-0010/1.0	
FUN-210	SR-FUN-0010/1.0	
	SR-FUN-0590/1.0	
	SR-FUN-0600/1.0	
	SR-FUN-0610/1.0	
	SR-FUN-0620/1.0	

RB identifier	SR identifier	Comment
	SR-FUN-0630/1.0	
	SR-FUN-0640/1.0	
	SR-FUN-0650/1.0	
	SR-FUN-0660/1.0	
	SR-FUN-0670/1.0	
	SR-FUN-0680/1.0	
	SR-FUN-0690/1.0	
	SR-FUN-0700/1.0	
	SR-FUN-0710/1.0	
	SR-FUN-0720/1.0	
	SR-FUN-0730/1.0	
	SR-FUN-0740/1.0	
	SR-FUN-0750/1.0	
	SR-FUN-0760/1.0	
	SR-FUN-0770/1.0	
	SR-FUN-0840/1.0	
	SR-FUN-0850/1.0	
	SR-FUN-0860/1.0	
	SR-FUN-0870/1.0	
	SR-FUN-0880/1.0	
	SR-FUN-0890/1.0	
	SR-FUN-0900/1.0	
	SR-FUN-0910/1.0	
	SR-FUN-0920/1.0	
	SR-FUN-0930/1.0	
	SR-FUN-0940/1.0	
	SR-FUN-0950/1.0	
	SR-FUN-0960/1.0	
	SR-FUN-0970/1.0	
	SR-FUN-0980/1.0	
	SR-FUN-0990/1.0	
	SR-FUN-1000/1.0	
FUN-220		



RB identifier	SR identifier	Comment
FUN-230		
FUN-240		
FUN-250	SR-FUN-0040/1.0	
FUN-260		
FUN-270		
FUN-280		
FUN-290	SR-FUN-0260/1.0	
FUN-290	SR-FUN-0270/1.0	
FUN-290	SR-FUN-0280/1.0	
FUN-290	SR-FUN-0290/1.0	
FUN-290	SR-FUN-0300/1.0	
FUN-300	SR-FUN-0050/1.0	
INT-010	SR-INT-0010/1.0	
INT-020		
INT-030	SR-FUN-0130/1.0	
INT-030	SR-INT-0020/1.0	
INT-040	SR-FUN-0090/1.0	
INT-040	SR-INT-0020/1.0	
INT-050	SR-FUN-0130/1.0	
INT-060		
CON-010	SR-FUN-0680/1.0	
CON-020	SR-FUN-0260/1.0	
CON-020	SR-FUN-0270/1.0	
CON-020	SR-FUN-0280/1.0	
CON-020	SR-FUN-0290/1.0	
CON-020	SR-FUN-0300/1.0	
CON-030	SR-FUN-1120/2.0	
	SR-FUN-1130/2.0	
	SR-FUN-1140/2.0	
CON-040	SR-FUN-1120/2.0	
	SR-FUN-1130/2.0	
	SR-FUN-1140/2.0	
CON-050	SR-FUN-0790/1.0	



RB identifier	SR identifier	Comment
CON-050	SR-FUN-0800/1.0	
CON-050	SR-FUN-0810/1.0	
CON-060	SR-FUN-0780/1.0	
CON-060	SR-FUN-0820/1.0	
CON-060	SR-FUN-0810/1.0	
CON-070	SR-IMP-0100/1.0	
CON-080	SR-IMP-0070/1.0	
CON-090	SR-IMP-0040/1.0	
CON-090	SR-INS-0010/1.0	
CON-100	SR-FUN-0090/1.0	
CON-100	SR-RES-0040/1.0	
CON-110	SR-RES-0050/2.0	
CON-120	SR-SAF-0080/1.0	
CON-130	SR-IMP-0090/1.0	
CON-140	SR-FUN-0340/1.0	
CON-140	SR-FUN-0350/1.0	
CON-140	SR-FUN-0360/1.0	
CON-140	SR-FUN-0370/1.0	
CON-140	SR-FUN-0380/1.0	
CON-140	SR-FUN-0390/1.0	
CON-140	SR-FUN-0400/1.0	
CON-140	SR-FUN-0410/1.0	
CON-140	SR-FUN-0420/1.0	
CON-150	SR-IMP-0080/1.0	
CON-160	SR-IMP-0040/1.0	
[MR01] Multiple-repository	SR-FUN-1100/2.0	
capabilities	SR-FUN-1110/2.0	
[MR01] Parameter Editor	SR-FUN-1120/2.0	
	SR-FUN-1130/2.0	
	SR-FUN-1140/2.0	
	SR-FUN-1150/2.0	
	SR-FUN-1160/2.0	



RB identifier	SR identifier	Comment
	SR-FUN-1170/2.0	
[SOW] §3.2 Web access	SR-FUN-1030/1.0	
	SR-FUN-1040/1.0	
	SR-FUN-1050/1.0	
	SR-FUN-1060/1.0	
	SR-FUN-1070/1.0	
	SR-FUN-1080/1.0	
	SR-FUN-1090/1.0	
[MR02].1	SR-FUN-1200/2.2	
	SR-FUN-1210/2.2	
	SR-FUN-1220/2.2	
	SR-FUN-1230/2.2	
[MR02].2	SR-FUN-1180/2.2	
	SR-FUN-1190/2.2	
[MR02].3	SR-FUN-1240/2.2	
[MR02].4	SR-FUN-1250/2.2	
	SR-FUN-1260/2.2	
[MR02].5	SR-FUN-1270/2.2	
[MR02].6	SR-FUN-1290/2.2	
[MR02].7	SR-FUN-1300/2.2	
[MR02].8	SR-FUN-1310/2.2	
[MR02].9	SR-FUN-1360/2.2	
	SR-FUN-1370/2.2	
	SR-FUN-1380/2.2	
	SR-FUN-1390/2.2	
	SR-FUN-1400/2.2	
	SR-FUN-1410/2.2	
	SR-FUN-1420/2.2	
	SR-FUN-1430/2.2	
	SR-FUN-1440/2.2	
[MR02].10	SR-FUN-1320/2.2	
[MR02].11	SR-FUN-1280/2.2	
[MR02].12	SR-FUN-1330/2.2	



RB identifier	SR identifier	Comment
[MR02].13	SR-OPE-0060/2.2	
	SR-OPE-0070/2.2	
[MR02].14	SR-FUN-1340/2.2	
[MR02].15	SR-FUN-1350/2.2	
[CR1].1	SR-FUN-1450/3.0 SR-FUN-1460/3.0 SR-FUN-1470/3.0	
[CR1].2	SR-FUN-1345/3.0	
[CR1].3	SR-FUN-1480/3.0	
[CR1].4	SR-FUN-1490/3.0	
[CR1].5	SR-FUN-1500/3.0 SR-FUN-1510/3.0	
[CR1].6	SR-FUN-1680/3.0         SR-FUN-1690/3.0         SR-FUN-1700/3.0         SR-FUN-1710/3.0         SR-FUN-1720/3.0         SR-FUN-1730/3.0	
[CR1].7	SR-FUN-1520/3.0	
[CR1].8	SR-FUN-1620/3.0 SR-FUN-1630/3.0	
[CR1].9	SR-FUN-1530/3.0	
[CR1].10	SR-FUN-1540/3.0         SR-FUN-1550/3.0         SR-FUN-1560/3.0         SR-FUN-1570/3.0         SR-FUN-1580/3.0         SR-FUN-1590/3.0         SR-FUN-1610/3.0	
[CR1].11	SR-FUN-1640/3.0 SR-FUN-1650/3.0 SR-FUN-1660/3.0 SR-FUN-1670/3.0	



## 5.2. Inverse Traceability

This matrix maps the traceability from the System Requirements to the User Requirements ([AD SOW]). In equivalence with section 5.1, the Comment column is reserved for further explanations.

SR identifier	<b>RB</b> identifier	Comment
Not implemented	FUN-020	
Not implemented	FUN-220	
Not implemented	FUN-230	
Not implemented	FUN-240	
Not implemented	FUN-260	
Not implemented	FUN-270	
Not implemented	FUN-280	
Not implemented	INT-020	
Not implemented	INT-060	
SR-RES-0050/2.0	CON-110	
SR-FUN-0010/1.0	FUN-010	
	FUN-030	
	FUN-040	
	FUN-110	
	FUN-210	
SR-FUN-0020/1.0	FUN-070	
SR-FUN-0030/1.0	FUN-040	
	FUN-130	
	FUN-150	
	FUN-160	
SR-FUN-0040/1.0	FUN-250	
SR-FUN-0050/1.0	FUN-300	
SR-FUN-0060/1.0	FUN-170	
SR-FUN-0070/1.0	FUN-170	
SR-FUN-0080/1.0	FUN-170	
SR-FUN-0090/1.0	FUN-170	
	INT-040	
	CON-100	
SR-FUN-0100/1.0		DELETED



SR identifier	<b>RB</b> identifier	Comment
SR-FUN-0110/1.0		DELETED
SR-FUN-0120/1.0		DELETED
SR-FUN-0130/1.0	FUN-170	
	INT-030	
	INT-050	
SR-FUN-0140/1.0	FUN-170	
SR-FUN-0150/1.0	FUN-170	
SR-FUN-0160/1.0	FUN-170	
SR-FUN-0170/1.0	FUN-170	
SR-FUN-0180/1.0	FUN-170	
SR-FUN-0190/1.0	FUN-170	
SR-FUN-0200/1.0	FUN-170	
SR-FUN-0210/1.0	FUN-170	
SR-FUN-0220/1.0	FUN-170	
SR-FUN-0230/1.0	FUN-170	
SR-FUN-0240/1.0	FUN-170	
SR-FUN-0250/1.0	FUN-170	
SR-FUN-0260/1.0	FUN-100	
	FUN-170	
	FUN-190	
	FUN-290	
	CON-020	
SR-FUN-0270/1.0	FUN-100	
	FUN-170	
	FUN-190	
	FUN-290	
	CON-020	
SR-FUN-0280/1.0	FUN-100	
	FUN-170	
	FUN-190	
	FUN-290	
	CON-020	
SR-FUN-0290/1.0	FUN-100	



SR identifier	<b>RB</b> identifier	Comment
	FUN-170	
	FUN-190	
	FUN-290	
	CON-020	
SR-FUN-0300/1.0	FUN-100	
	FUN-170	
	FUN-190	
	FUN-290	
	CON-020	
SR-FUN-0310/1.0	FUN-170	
SR-FUN-0320/1.0	FUN-170	
SR-FUN-0330/1.0	FUN-170	
SR-FUN-0340/1.0	FUN-170	
	CON-140	
SR-FUN-0350/1.0	FUN-170	
	CON-140	
SR-FUN-0360/1.0	FUN-170	
	CON-140	
SR-FUN-0370/1.0	FUN-170	
	CON-140	
SR-FUN-0380/1.0	FUN-170	
	CON-140	
SR-FUN-0390/1.0	FUN-170	
	CON-140	
SR-FUN-0400/1.0	FUN-170	
	CON-140	
SR-FUN-0410/1.0	FUN-170	
	CON-140	
SR-FUN-0420/1.0	FUN-170	
	CON-140	
SR-FUN-0430/1.0	FUN-110	
SR-FUN-0440/1.0	FUN-110	
SR-FUN-0450/1.0	FUN-110	



SR identifier	<b>RB</b> identifier	Comment
SR-FUN-0460/1.0	FUN-110	
SR-FUN-0470/1.0	FUN-110	
SR-FUN-0480/1.0	FUN-110	
SR-FUN-0490/1.0	FUN-110	
SR-FUN-0500/1.0	FUN-110	
SR-FUN-0510/1.0	FUN-110	
SR-FUN-0520/1.0	FUN-110	
SR-FUN-0530/1.0	FUN-110	
SR-FUN-0540/1.0	FUN-110	
SR-FUN-0550/1.0	FUN-110	
SR-FUN-0560/1.0	FUN-110	
SR-FUN-0570/1.0	FUN-110	
SR-FUN-0580/1.0	FUN-110	
SR-FUN-0590/1.0	FUN-110	
	FUN-210	
SR-FUN-0600/1.0	FUN-110	
	FUN-210	
SR-FUN-0610/1.0	FUN-030	
	FUN-090	
	FUN-110	
	FUN-210	
SR-FUN-0620/1.0	FUN-110	
	FUN-180	
	FUN-210	
SR-FUN-0630/1.0	FUN-110	
	FUN-210	
SR-FUN-0640/1.0	FUN-110	
	FUN-210	
SR-FUN-0650/1.0	FUN-110	
	FUN-210	
SR-FUN-0660/1.0	FUN-110	
	FUN-210	
SR-FUN-0670/1.0	FUN-110	



SR identifier	<b>RB</b> identifier	Comment
	FUN-210	
SR-FUN-0680/1.0	FUN-030	
	FUN-110	
	FUN-210	
	CON-010	
SR-FUN-0690/1.0	FUN-110	
	FUN-210	
SR-FUN-0700/1.0	FUN-110	
	FUN-210	
SR-FUN-0710/1.0	FUN-110	
	FUN-170	
	FUN-210	
SR-FUN-0720/1.0	FUN-110	
	FUN-210	
SR-FUN-0730/1.0	FUN-110	
	FUN-210	
SR-FUN-0740/1.0	FUN-110	
	FUN-210	
SR-FUN-0750/1.0	FUN-110	
	FUN-210	
SR-FUN-0760/1.0	FUN-130	
	FUN-210	
SR-FUN-0770/1.0	FUN-070	
	FUN-210	
SR-FUN-0780/1.0	FUN-170	
	CON-060	
SR-FUN-0790/1.0	FUN-170	
	CON-050	
SR-FUN-0800/1.0	FUN-170	
	CON-050	
SR-FUN-0810/1.0	FUN-170	
	CON-050	
	CON-060	



SR identifier	<b>RB</b> identifier	Comment
SR-FUN-0820/1.0	FUN-050	
	CON-060	
SR-FUN-0830/1.0	FUN-050	
SR-FUN-0840/1.0	FUN-210	
SR-FUN-0850/1.0	FUN-210	
SR-FUN-0860/1.0	FUN-210	
SR-FUN-0870/1.0	FUN-210	
SR-FUN-0880/1.0	FUN-210	
SR-FUN-0890/1.0	FUN-210	
SR-FUN-0900/1.0	FUN-210	
SR-FUN-0910/1.0	FUN-210	
SR-FUN-0920/1.0	FUN-070	
	FUN-210	
SR-FUN-0930/1.0	FUN-070	
	FUN-210	
SR-FUN-0940/1.0	FUN-160	
	FUN-210	
SR-FUN-0950/1.0	FUN-160	
	FUN-210	
SR-FUN-0960/1.0	FUN-160	
	FUN-210	
SR-FUN-0970/1.0	FUN-160	
	FUN-210	
SR-FUN-0980/1.0	FUN-160	
	FUN-210	
SR-FUN-0990/1.0	FUN-040	
	FUN-130	
	FUN-150	
	FUN-210	
SR-FUN-1000/1.0	FUN-130	
	FUN-140	
	FUN-210	
SR-FUN-1010/1.0	FUN-120	



SR identifier	<b>RB</b> identifier	Comment
SR-FUN-1020/1.0	FUN-120	
SR-FUN-1030/1.0	[SOW] Section 3.2	Web site access
SR-FUN-1040/1.0	[SOW] Section 3.2	Web site access
SR-FUN-1050/1.0	[SOW] Section 3.2	Web site access
SR-FUN-1060/1.0	[SOW] Section 3.2	Web site access
SR-FUN-1070/1.0	[SOW] Section 3.2	Web site access
SR-FUN-1080/1.0	[SOW] Section 3.2	Web site access
SR-FUN-1090/1.0	[SOW] Section 3.2	Web site access
SR-FUN-1100/2.0	[MR01]	Multiple-repository capabilities
SR-FUN-1110/2.0	[MR01]	Multiple-repository capabilities
SR-FUN-1120/2.0	[MR01]	Parameter Editor
	CON-030	
	CON-040	
SR-FUN-1130/2.0	[MR01]	Parameter Editor
	CON-030	
	CON-040	
SR-FUN-1140/2.0	[MR01]	Parameter Editor
	CON-030	
	CON-040	
SR-FUN-1150/2.0	[MR01]	Parameter Editor
SR-FUN-1160/2.0	[MR01]	Parameter Editor
SR-FUN-1170/2.0	[MR01]	Parameter Editor
SR-FUN-1180/2.2	[MR02].2	
SR-FUN-1190/2.2	[MR02].2	
SR-FUN-1200/2.2	[MR02].1	
SR-FUN-1210/2.2	[MR02].1	
SR-FUN-1220/2.2	[MR02].1	
SR-FUN-1230/2.2	[MR02].1	
SR-FUN-1240/2.2	[MR02].3	
SR-FUN-1250/2.2	[MR02].4	
SR-FUN-1260/2.2	[MR02].4	
SR-FUN-1270/2.2	[MR02].5	
SR-FUN-1280/2.2	[MR02].11	



SR identifier	RB identifier	Comment
SR-FUN-1290/2.2	[MR02].6	
SR-FUN-1300/2.2	[MR02].7	
SR-FUN-1310/2.2	[MR02].8	
SR-FUN-1320/2.2	[MR02].10	
SR-FUN-1330/2.2	[MR02].12	
SR-FUN-1340/2.2	[MR02].14	
SR-FUN-1345/3.0	[CR1].2	
SR-FUN-1350/2.2	[MR02].15	
SR-FUN-1360/2.2	[MR02].9	
SR-FUN-1370/2.2	[MR02].9	
SR-FUN-1380/2.2	[MR02].9	
SR-FUN-1390/2.2	[MR02].9	
SR-FUN-1400/2.2	[MR02].9	
SR-FUN-1410/2.2	[MR02].9	
SR-FUN-1420/2.2	[MR02].9	
SR-FUN-1430/2.2	[MR02].9	
SR-FUN-1440/2.2	[MR02].9	
SR-FUN-1450/3.0	[CR1].1	
SR-FUN-1460/3.0	[CR1].1	
SR-FUN-1470/3.0	[CR1].1	
SR-FUN-1480/3.0	[CR1].3	
SR-FUN-1490/3.0	[CR1].4	
SR-FUN-1500/3.0	[CR1].5	
SR-FUN-1510/3.0	[CR1].5	
SR-FUN-1520/3.0	[CR1].7	
SR-FUN-1530/3.0	[CR1].9	
SR-FUN-1540/3.0	[CR1].10	
SR-FUN-1550/3.0	[CR1].10	
SR-FUN-1560/3.0	[CR1].10	
SR-FUN-1570/3.0	[CR1].10	
SR-FUN-1580/3.0	[CR1].10	
SR-FUN-1590/3.0	[CR1].10	
SR-FUN-1600/3.0	[CR1].10	



SR identifier	RB identifier	Comment
SR-FUN-1610/3.0	[CR1].10	
SR-FUN-1620/3.0	[CR1].8	
SR-FUN-1630/3.0	[CR1].8	
SR-FUN-1640/3.0	[CR1].11	
SR-FUN-1650/3.0	[CR1].11	
SR-FUN-1660/3.0	[CR1].11	
SR-FUN-1670/3.0	[CR1].11	
SR-FUN-1680/3.0	[CR1].6	
SR-FUN-1690/3.0	[CR1].6	
SR-FUN-1700/3.0	[CR1].6	
SR-FUN-1710/3.0	[CR1].6	
SR-FUN-1720/3.0	[CR1].6	
SR-FUN-1730/3.0	[CR1].6	
SR-IMP-0040/1.0	CON-090	
	CON-160	
SR-IMP-0070/1.0	CON-080	
SR-IMP-0080/1.0	CON-150	
SR-IMP-0090/1.0	CON-130	
SR-IMP-0100/1.0	CON-070	
SR-INS-0010/1.0	FUN-200	
	CON-090	
SR-INT-0010/1.0	INT-010	
SR-INT-0020/1.0	FUN-080	
	INT-030	
	INT-040	
SR-INT-0030/1.0	FUN-080	
SR-OPE-0020/1.0	FUN-060	
SR-OPE-0030/1.0	FUN-060	
SR-OPE-0040/1.0	FUN-060	
SR-OPE-0050/1.0	FUN-050	
SR-OPE-0060/1.0	[MR02].13	
SR-OPE-0070/1.0	[MR02].13	
SR-RES-0040/1.0	CON-100	



SR identifier	RB identifier	Comment
SR-RES-0050/2.0	CON-110	
SR-SAF-0080/1.0	CON-120	



End of document